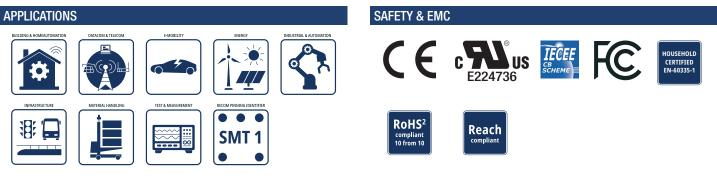
### FEATURES



- JEDEC-reflow solder-able construction
- Full load line-rating from 85 to 265Vac
- -40°C to +80°C rated operating temperature
- 6000m operating altitude
- Shock and vibration stabilized
- No external components for floating loads
- 3 years warranty



Dimensions (LxWxH): 27.7 x 23.7 x 19.0mm (1.1 x 0.9 x 0.8 inch) 15.5g (0.34 lbs)



#### DESCRIPTION

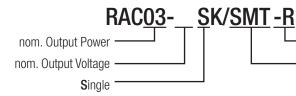
The compact 3 Watt AC/DC power supplies series RAC03-K/SMT boast an optimized design tailored for JEDEC-reflow solder processes. With a mere  $1in^2$  footprint, these units facilitate automated production, ensuring a shock and vibration-resistant PCBA. The fully integrated modules eliminate the need for external components in floating load configurations, providing safety-rated performance at altitudes up to 6000m. Operating seamlessly in temperatures ranging from -40 to +80°C, and offering a continuous 3-Watt output power from -25 to 50°C, these power supplies are engineered for reliability. Compliant with international standards, including EN/IEC/UL62368, EN60335, and IEC61558, they are an ideal solution for a diverse range of applications from IoT to industrial automation, driving sensors, household and monitoring devices, as well as housekeeping auxiliary power supplies, these power units are well-suited for domestic use.

SELECTION GUIDE				
Part Number	Input Voltage Range [VAC]	Output Voltage nom. [VDC]	Output Current max. [mA]	Efficiency <sup>(1)</sup> typ. [%]
RAC03-3.3SK/SMT-R	85-265	3.3	900	69
RAC03-05SK/SMT-R	85-265	5	600	74
RAC03-12SK/SMT-R	85-265	12	250	78
RAC03-15SK/SMT-R	85-265	15	200	75
RAC03-18SK/SMT-R	85-265	18	170	78
RAC03-24SK/SMT-R	85-265	24	125	77

Note1: Efficiency is tested at nominal input (230VAC) and constant resistive load at +25°C ambient



MODEL NUMBERING



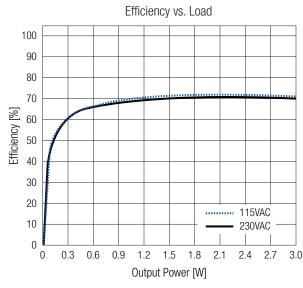
—— Tape and Reel Packaging —— Surface Mount Technology

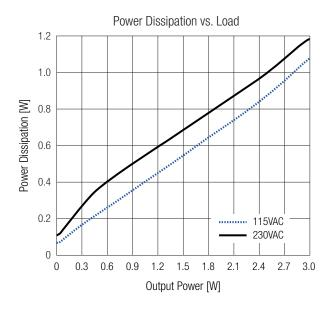
Parameter		Cond	ition	Min.	Тур.	Max.
Nominal Input Voltage	50/60Hz		100VAC		240VAC	
Operating Dange (2)	47-63Hz		3Hz	85VAC		265VAC
Operating Range <sup>(2)</sup>		D	C	120VDC		370VDC
Input Current	115VAC				80mA	
input current	230VAC		VAC			40mA
lawich Current			115VAC			10A
Inrush Current	cold start a	1251	230VAC			20A
No Load Power Consumption	230VAC			100mW		
			0.3W			0.17W
Ecodesign Standby Mode Use	Input Power=	0.5W			0.3W	
(Available output power for stated input power)	1W		1W			0.7W
Input Frequency Range	AC Input		47Hz		63Hz	
Minimum Load			0%			
5	115VAC		0.5			
Power Factor	230VAC		0.4			
Start-up time				20ms		
Rise time				15ms		
	115VAC			15ms		
Hold-up time	230VAC			80ms		
Internal Operating Frequency	100% load at nominal Vin				130kHz	
	20MHz BW RAC03-3.3SK/SMT; RAC03-05SK/SMT all others				80mVp-p	
Output Ripple and Noise (3)						1% of nom

Note2: The products were submitted for safety files at AC-Input operation.

Note3: Measurements are made with a 0.1µF MLCC & 10µF E-cap in parallel across output. (low ESR)

#### RAC03-3.3SK/SMT RAC03-05SK/SMT

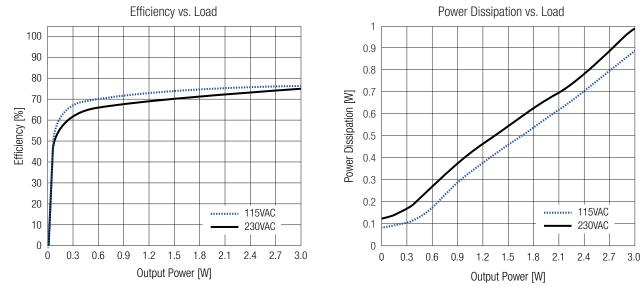






BASIC CHARACTERISTICS (measured @ T<sub>AMB</sub>= 25°C, nom. V<sub>IN</sub>, full load and after warm-up unless otherwise stated)

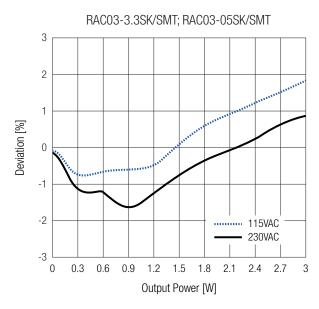
#### all others

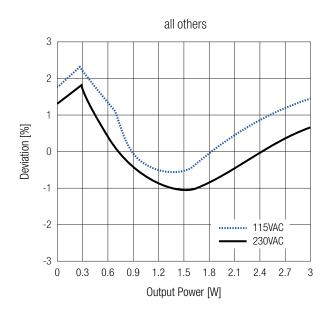


REGULATIONS (measured @ T <sub>AMB</sub> = 25°C, nom. V <sub>IN</sub> , full load and after warm-up unless otherwise stated)			
Parameter	Condition	Value	
Output Accuracy		±3.0% typ.	
Line Regulation	low line to high line, full load	±2.5% typ.	
Load Regulation (4)	10% to 100% load	2.5% typ.	
Transient Response	25% load step change	4.0% max.	
	recovery time	500µs max.	

Note4: Operation below 10% load will not harm the converter, but specifications may not be met

#### **Deviation vs. Load**







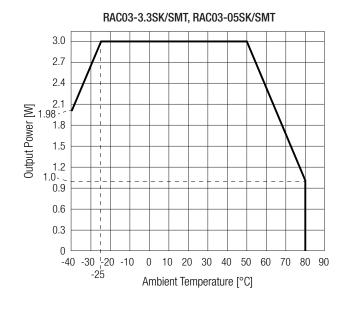
PROTECTIONS (measured @ T <sub>AMB</sub> = 25)	°C, nom. V <sub>№</sub> , full lo	bad and after wa	arm-up unless otherwise sta	ated)
Parameter	Туре			Value
Input Fuse (5)		interna	al	fusible resistor
Limited Powr Source (LPS)				yes
Short Circuit Protection (SCP)		below 100	DmΩ	hiccup mode, auto recovery
Over Current Protection (OCP)				hiccup mode, auto recovery
Over Voltage Category (OVC)				OVC II
Class of Equipment				Class II
			according to 60335-1	3kVAC
Isolation Voltage (6)	I/P to O/P	1 minute	according to 62368-1	4kVAC
			according to 61558	4.2kVAC
Isolation Resistance	V <sub>IS0</sub> = 500VDC			1GΩ min.
Isolation Capacitance	I/P to O/P, 100kHz/0.1V			100pF max.
Insulation Grade				reinforced

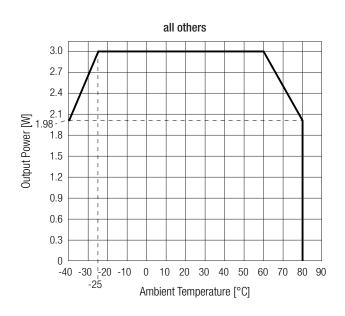
Note5: For system integration with DC operation, consider a suitable DC fuse in front of the input Note6: For repeat Hi-Pot testing, reduce the time and/or the test voltage

ENVIRONMENTAL (measured @ T <sub>AMB</sub> = 25°C, nom. V <sub>IN</sub> , full load and after warm-up unless otherwise stated)			
Parameter		Value	
Operating Ambient Temperature Range	@ natural convection (0.1m/s)	with derating, refer to "Derating Graph"	-40°C to +80°C
Maximum Case Temperature		+95°C	
Temperature Coefficient		±0.05%/K	
Operating Altitude	accord	5000m	
Operating Altitude	accord	6000m	
Operating Humidity	non-condensing		20-90% RH max.
Pollution Degree			PD2
Vibration	according to MIL-STD-202G		10-500Hz, 2G, 10min.: 1cycle, period / 60min. each along x,y,z axes
MTBF	according to MIL-HDBK-217, G.B.	T <sub>AMB</sub> = +25°C	>1977 x 10 <sup>3</sup> hours
		T <sub>AMB</sub> = +30°C	>1895 x 10 <sup>3</sup> hours
		$T_{AMB} = +40^{\circ}C$	>1794 x 10 <sup>3</sup> hours
Design Lifetime	230VAC/60Hz and full load	$T_{AMB}$ = +25°C	>40 x 10 <sup>3</sup> hours

#### Derating Graph

(@ Chamber and natural convection 0.1m/s)







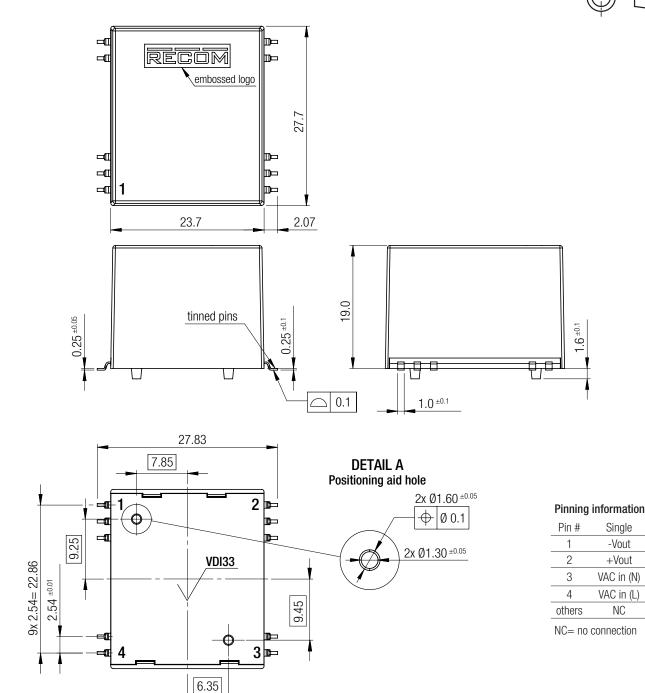
SAFETY & CERTIFICATIONS	Report Number	Standard
Certificate Type (Safety)		UL62368-1:2014, 2nd Edition
Audio/Video, information and communication technology equipment - Part1: Safety requirements	E491408-A6012-UL	CAN/CSA C22.2 No. 62368-1-14, 2nd Edition
Audio/Video, information and communication technology equipment - Part1: Safety requirements (CB Scheme)	231023001	IEC62368-1:2014, 2nd Edition
Audio/Video, information and communication technology equipment - Part1: Safety requirements (LVD)		EN62368-1:2014 + A11:2017
Household and similar electrical appliances – Safety – Part 1: General requirements (CB Scheme)		IEC60335-1:2010 + C1:2016, 5th Edition
Household and similar electrical appliances – Safety – Part 1: General requirements (LVD)	LCS190408025CS	EN60335-1:2012 + A13:2017
Measurement methods for electromagnetic fields of household appliances and similar apparatus with regard to human exposure	20013040002300	EN62233:2008
Safety of power transformers, power supplies, reactors and similar products for supply voltages up to 1100 V (CB Scheme)	50237373-001	IEC61558-1:2005 2nd Edition + A1:2009
Safety of power transformers, power supplies, reactors and similar products for supply voltages up to 1100 V	50237374-001	EN61558-1:2005 + A1:2009
Safety of transformers, reactors, power supply units and similar products for supply voltages up to 1100 V Part 2-16: Particular requirements and tests for switch mode power supply units and transformers for switch mode power supply units (CB Scheme)	50237373-001	IEC61558-2-16:2009 1st Edition + A1:2013
Safety of transformers, reactors, power supply units and similar products for supply voltages up to 1100 V Part 2-16: Particular requirements and tests for switch mode power supply units and trans- formers for switch mode power supply units	50237374-001	EN61558-2-16:2009 + A1:2013
RoHS2		RoHS 2011/65/EU + AM2015/863
EMC Compliance	Condition	Standard / Criterion
Low voltage power supplies, d.c. output - Part 3: Electromagnetic compatibility		IEC/EN61204-3:2008, Class B
Electromagnetic compatibility of multimedia equipment - Emission requirements (7)		EN55032:2015, Class B
Information technology equipment - Immunity characteristics - Limits and methods of measurement	LCS190408054BE	EN55024:2010 + A1:2015
Electromagnetic compatibility - Requirements for household appliances, electric tools and similar apparatus - Part 1: Emission $^{(7)}$	L00100400034DL	EN55014-1:2006 + A2:2011, Class B
Electromagnetic compatibility - Requirements for household appliances, electric tools and similar apparatus - Part 2: Immunity		EN55014-2:2015
ESD Electrostatic discharge immunity test	Air: $\pm 2$ , 4, 8kV Contact: $\pm 2$ , 4kV	IEC61000-4-2:2008 , Criteria B EN61000-4-2:2009, Criteria B
Radiated, radio-frequency, electromagnetic field immunity	10V/m (80-1000MHz) 3V/M (1.4-2GHz) 1V/m (2-2.7GHz)	IEC61000-4-3:2006 + A1:2007 , Criteria A EN61000-4-3:2006 + A1:2009, Criteria A
Fast Transient and Burst Immunity	AC & DC Port: ±2kV	IEC/EN61000-4-4:2012, Criteria B
Surge Immunity	AC Port: ±1kV DC Port: ±0.5kV	IEC/EN61000-4-5:2014 + A1:2017, Criteria B
Immunity to conducted disturbances, induced by radio-frequency fields	AC & DC Port: 10V	IEC61000-4-6:2013, Criteria A EN61000-4-6:2014, Criteria A
Power Magnetic Field Immunity	50Hz, 30A/m	IEC61000-4-8:2009, Criteria A EN61000-4-8:2010, Criteria A
Voltage Dine	100%	IEC/EN61000-4-11:2004 + A1:2017, Criteria B
Voltage Dips	60%, 30% and 20%	IEC/EN61000-4-11:2004 + A1:2017, Criteria C
Voltage Interruptions	>95%	IEC/EN61000-4-11:2004 + A1:2017, Criteria C
Limits of Harmonic Current Emissions		EN61000-3-2:2014
Limits of Voltage Fluctuations & Flicker		EN61000-3-3:2013
Limitations on the amount of electromagnetic interference allowed from digital and electronic devices		FCC 47 Part 15 Subpart B

Note7: If output is connected to GND, please contact RECOM tech support for further information



DIMENSION & PHYSICAL CHARACTERISTICS			
Parameter	Туре	Value	
	case/baseplate	black plastic, (UL94 V-0)	
Materials	potting	silicone, (UL94 V-0)	
	PCB	FR4, (UL94 V-0)	
Dimension (LxWxH)		27.7 x 23.7 x 19.0mm	
		1.1 x 0.9 x 0.8 inch	
Weight		15.5g typ.	
		0.34 lbs	

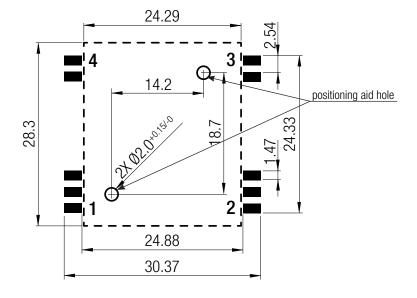
### **Dimension Drawing (mm)**



 $\begin{array}{ll} \mbox{Tolerance:} & xx.x=\pm 0.5mm \\ & xx.xx=\pm 0.25mm \end{array}$ 

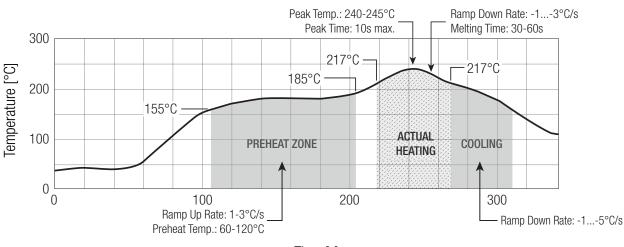
**DIMENSION & PHYSICAL CHARACTERISTICS** 

**Recommended Footprint Details** (Top view)



Tolerance:  $xx.x = \pm 0.5mm$  $xx.xx = \pm 0.25$ mm

#### SOLDER PROFILE



Time [s]

PACKAGING INFORMATION			
Parameter	Туре	Value	
Packaging Dimensions (LxWxH)	reel (diameter + width)	Ø380.0 + 60.0mm	
	tape and reel (carton)	435.0 x 435.0 x 73.0mm	
Tape Width		56mm	
Packaging Quantity	reel	50pcs	
Storage Temperature Range		-40°C to +85°C	
Storage Humidity	non-condensing	20-95% RH max.	
Moisture Sensitive Level		2	

The product information and specifications may be subject to changes even without prior written notice. The product has been designed for various applications; its suitability lies in the responsibility of each customer. The products are not authorized for use in safety-critical applications without RECOM's explicit written consent. A safety-critical application is an application where a failure may reasonably be expected to endanger or cause loss of life, inflict bodily harm or damage property. The applicant shall indemnify and hold harmless RECOM, its affiliated companies and its representatives against any damage claims in connection with the unauthorized use of RECOM products in such safety-critical applications.

