
# **Power Supplies**



## Encapsulated Solutions 1W ~ 60W

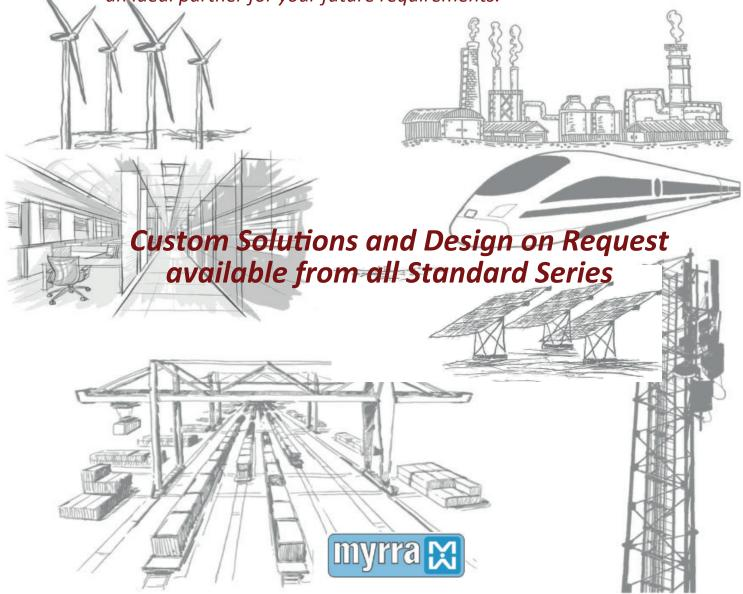
Myrra company Profile

Myrra Transformers, Inductors, Chokes and Power Supplies are World renowned for their reliability and performance. This is the result of constant technological development and continuous production process improvements, which has made Myrra Group a leading Company in both design (R&D) and manufacturing.

With their own range of products, including encapsulated Power Supplies, Transformers ( 50/60Hz ), HF Transformers and Value-Added Services, Myrra has become a reliable and renowned Global Supplier.

Since incorporation in 1949, Myrra has become one of the largest European sources for their products in the electrical market, and is striving to grow their position in a continuously evolving market.

As a Company certified by VDE, UL, CSA, ISO9001 and with a clear policy for conservation of the environment (RoHs, REACH, ISO14001), Myrra is an ideal partner for your future requirements.



# Encapsulated Power Supplies


"We at Myrra, Design and Manufacture all our Power Products, ensuring our Customers experience consistent Quality and Reliability"

## **Catalogue Contents**

<b>Page</b> 2-3	<b>Details</b> Products overview
48000 Se	eries
4	Single Output 1W ~3W
47000 Se	eries
6	Single Output 2.5W ~ 5W
8	Single Output 2.4W ~ 5W (relaxed regulation)
10	Dual Output 3W ~ 5W (common ground)
12	Dual Output 3W ~ 4W (isolated outputs)
14	Single Output 7.5W
16	Single Output 10W
18	Single Output 20W
20	Single Output 30W ~ 40W
22	Single Output 40W ~ 60W
Support	and Service
24	Application notes 47000 and 48000 series
25	Modified and Custom Solutions

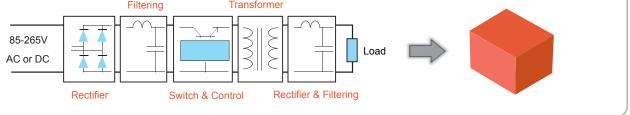






## **POWER SUPPLIES 1W to 60W**







MYRRA encapsulated Switched Mode Power Supplies is based on Flyback topology.

They constitute an interesting alternative to the traditional supply in the most common applications of power from 1W to 60W.

ENERGY SAVING due to high efficiency and low standby power.

### Application for our Power Supplies:

- Alternative to the linear transformers in all AC/DC applications of power up to 60W
- Alternative to DC/DC converters for application in D.C. current (Telecom supplies, electric substations etc.)
- Industrial, domestic and consumer electronics applications
- Standby devices and others DC or AC auxiliary supplies

With the same footprint as an El30 transformer, they will replace:

- 50 Hz Transformer
- Fuse
- Bridge Rectifier
- Filtering Capacitor

Regulated types will also replace linear regulator and heatsink

### MAIN FEATURES

- Wide input voltage range
- Increased power: 3 x compared to standard EE20-EI30-EI38 transformers
- Better energetic efficiency: 70% typical compared to 40% for the conventional supply
- Very low Standby Power consumption: meets requirements of Energy Star or EC Code of Conduct
- Same footprint as EE20-EI30-EI38-EI48 transformer: (1W~10W) Upgrade your application without redesign of PCB

### SAFETY STANDARDS

Meets all requirements of:

- EN 60950
- EN 60335
- EN 61558-2-16
- EN 61558-1
- ●UL 60950-1
- CSA 22.2 N°60950-1
- ●UL 94-V0

### EMC STANDARDS

- Conducted and radiated emissions conform to
  - EN 55014-1
  - EN 55022 class B
- Immunity conform to
  - EN 55014-2
  - EN 61000-4-x

## **ONE OUTPUT 1W to 3W - Small Compact Size**

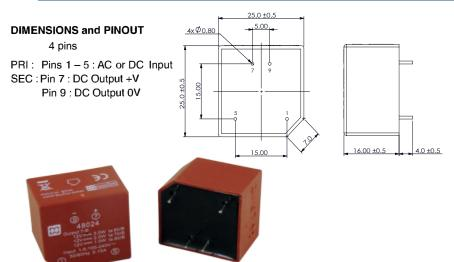


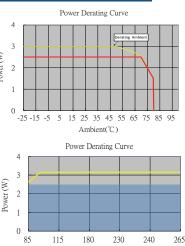
## **MAIN FEATURES :**

- Small Compact Size PCB Mount
- Single Output
- Output Range : 3.3VDC 24VDC
- Input Range : 85VAC 265VAC/47 63Hz Or 120VDC - 370VDC
- Very Low Standby Power Consumption < 0.15W</li>
- Better Energetic Efficiency : Meet Requirements Of Energy Star And EC Code Of Conduct
- Encapsulated Design And Same Footprint As EE20 Transformer : Upgrade Your Application Without Redesign Of PCB

- Safety : IEC/EN61558-2-16, IEC/EN60950, IEC/EN60335, UL/CUL60950, CE, VDE, ENEC Mark
- Materials : Uses UL 94-V0 Plastic And Resin
- EMC : Conducted And Radiated Emissions Conform To EN55014 CLASS B, EN55032 CLASS B And FCC Part 15
- Immunity Conform To EN61000-3-3, EN61000-4-2, EN61000-4-3, EN61000-4-4, EN61000-4-5, EN61000-4-6, EN61000-4-8, EN61000-4-11

Part Number	Output Power (W)	Output Voltage (Vdc)	Output Current (mA)	Output Load Regulation (%)	Max.Operating Ambient (°C)	Min. Part Efficiency(%)
	1		300		80	60
48021	2.5	3.3	750	± 6	60	63
	2.75		830		50	00
	1		200		80	60
48022	2.5	5	500		60	65
	3		600		50	05
	1		110		80	67
48023	2.5	9	280		70	70
	3		330		60	70
	1		84	± 5	80	67
48024	2.5	12	210		70	72
	3		250		60	72
	1		67	± 0	80	67
48025	2.5	15	170		70	72
	3		200		60	72
	1		56		80	67
48026	2.5	18	140		70	72
	3		170		60	12
	1		42		80	70
48027	2.5	24	105		70	74
	3		125		60	74






Input voltage (Vac)

Power (W)

4



°¶J°us ألك الألك الألك المحالية المحالية



I	Model: 1 to 3 Watt	Specification
	Rated AC input Voltage	100~240Vac or 140VDC-340VDC
	AC Input Voltage Range	85~265Vac or 120VDC-370VDC
AC Input	AC Input Frequency Range	47Hz~63Hz
Characteristics	Rated AC Input Frequency	50/60Hz
	Input Current	0.15A Max@85Vac~265Vac, at full load
	Standby Power	0.15W Max(Meet Requirements Of Energy Star And EC Code Of Conduct)
	Output Voltage Accuracy	3.3V type: ± 6 % Other types(5V,9V,12V,15V,18V and 24V): ± 5 %
	Output Voltage Line Regulation	3.3V type: ± 5 % Other types(5V,9V,12V,15V,18V and 24V): ± 3 %
	Output Voltage Load Regulation	3.3V type: ± 6 % Other types(5V,9V,12V,15V,18V and 24V): ± 5 %
-	Ripple & Noise	Max 200mVp-p@ Rated AC input, at nominal line (The measuring will be terminated with a 47uF AL E-Cap and a 0.1uF Ceramic-Cap. An oscilloscope set at 20MHz bandwidth)
	Dynamic Response	The output voltage shall not exceed ±10% rated output voltage @ 50% ← →100% Load change 1A/uS , 1KHz 50% duty cycle
DC Output Characteristics	Hold Up Time	5mS min@ 100Vac ~240Vac, DC output with full load
Characteristics	Turn On Delay	3S max @ 85Vac~265Vac input and DC output with full load
	Rise Time	50ms max @ 85Vac~265Vac input and DC output with full load
	Overshoot	The output voltage shall not exceed +10% rated output voltage @ Power on and 85Vac~265Vac input, and DC with full load
	Undershoot	The output voltage shall not exceed -10% rated output voltage @ Power off and 85Vac~265Vac input and DC output with full load
	Efficiency	See table (Meets Requirements Of Energy Star And EC Code Of Conduct)
	Over Current Protection	The power supply shall automatic protect. The power supply shall auto-recover normal operation after the deformation is removed. No excessive heat, odor, or plastic deformation shall occur with no safety hazard
-	Output Short Circuit Protection	The power supply shall withstand a continuous output short without damage in 24 hours; The short may be applied before power on, or after power on; The power supply shall resume normal operation after the short is removed, no excessive heat, odor, or plastic deformation shall occur with no safety hazard
	Over temperature protection	The power supply shall shut down when the junction temperature of PWM controller exceeds the thermal shutdown temperature, typically 140°C ±10°C
	Operation Temperature	-25°C ~+ (see table)
	Operation Humidity	10~ 90% RH(No Condensing) @ full load
Environmental	Storage Temperature	-40°C~ +85°C
	Storage Humidity	5%~95%
	Cooling Method	Ordinary or thermostat
	Dielectric Strength	Primary to Secondary: 4000Vac 5mA, 3 secs.
	Radiation	Meeting EN55032, EN55014, FCC part 15, Class B. under 3dB margin
	Conduction	Meeting EN55032, EN55014, FCC part 15, Class B. under 3dB margin
	Harmonic Current Disturbance	Meeting EN61000-3-2:2014, Class A
		Meeting EN61000-3-3:2013
	Voltage Fluctuation And Flicker	
	Electrostatic Discharge	Meeting IEC61000-4-2:2008 Contact Discharge ±4KV,Air Discharge ±8KV
Safety & EMC	RF Field Strength Susceptibility	Meeting IEC61000-4-3:2006+A1:2007+A2:2010
Requirement	Electrical Fast Transient	Meeting IEC61000-4-4:2012, ±1KV
	Lightning Surge	MeetingIEC61000-4-5:2014, ±1KV (surge level can be extended to 6KV with an external circuit - please refer to MYRRA's website and catalogue for MYRRA SMPS application notes).
	Conducted Susceptibility	Meeting IEC61000-4-6 : 2013
-	Voltage Dips And Interruptions	Meeting IEC61000-4-11 : 2004
	Safety Standards	Meet all requirements of : UL/CUL60950, UL/CUL62368, IEC/EN60950, IEC/EN60335,IEC/EN61558-2- 16, IEC/EN62368, CE, VDE, ENEC Mark
Reliability	MTBF	Calculated by MIL-HDBK-217-F2 >200K Hours @230VAC input at max operation temperature; >550k Hours @230VAC input at 25deg.C
Requirement	Burn-In Test	The unit shall be burned in for 2~ 5hours under 230Vac input and DC with full load at an ambient temperature of 30~45 degrees C
Net Weight	About 16 grams per product unit	
Guarantee	This product meets RoHS standard	

we reserve the right to change specifications in this document without notice  $% \mathcal{A}^{(n)}$ 

## ONE OUTPUT 2.5W to 5W



## MAIN FEATURES

- 2.5 To 5W Small Compact Size PCB Mount
- Single Output
- Output Range : 3.3VDC 24VDC
- Input Range : 85VAC 265VAC/47 63Hz Or 120VDC - 370VDC
- Very Low Standby Power Consumption < 0.2W
- Better Energetic Efficiency : Meet Requirements Of Energy Star And EC Code Of Conduct
- Encapsulated Design And Same Footprint As El30 Transformer : Upgrade Your Application Without Redesign Of PCB

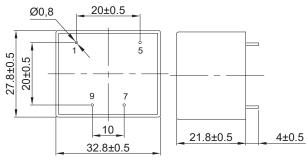
- Safety : Meets All Requirements of: IEC/EN61558-2-16, IEC/EN60950, IEC/EN60335, UL/CUL60950,CE, VDE, ENEC Mark
- Materials : Uses UL 94-V0 Plastic And Resin
- EMC : Conducted And Radiated Emissions Conform To EN55014, EN55032, CLASS B
- Immunity Conform To EN61000-3-3, EN61000-4-2, EN61000-4-3, EN61000-4-4, EN61000-4-5, EN61000-4-6, EN61000-4-8, EN61000-4-11

Part Number	Output Power (W)	Output voltage (Vdc)	Output current (mA)	Output Load Regulation (%)	Max.Operating Ambient (°C)	Min. Part Efficiency(%)
47121	2.5	3.3	750			65
47122	2.75	5	550			68
47123		9	270		70	72
47124	2.5	12	210		70	74
47125	2.5	15	170	±2	50	75
47126		24	110			77
47151	4.5	3.3	1350			65
47152	4.5	5	900			68
47153		9	550			72
47154	5	12	420			75
47155	5	15	320			76
47156		24	220			79
47157	4.5	3.8	1180			66

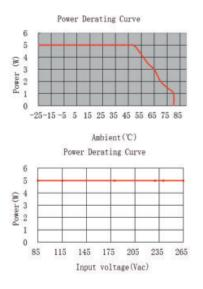
Special Version : 4712xSLI and 4715xSLI = 19.2mm case height (x=1, 2, 3, 4, 5, 6 or 7)



4 pins pins 1 & 5 : AC or DC Input pin 7 : DC output +V pin 9 : DC output 0V



View From Pins Side



**47000 SERIES** 



Мос	lel: 2.5 To 5 Watt	Specification			
	Rated AC input Voltage	100~240Vac Or 140VDC-340VDC			
	AC Input Voltage Range	85~265Vac Or 120VDC-370VDC			
AC Input	AC Input Frequency Range	47Hz~63Hz			
Characteristics	Rated AC Input Frequency	50/60Hz			
	Input Current	0.2A Max@85Vac~265Vac, at full load			
	Standby Power	0.2W Max(Meet Requirements Of Energy Star And EC Code Of Conduct)			
	Output Voltage Accuracy	± 2%			
	Output Voltage Line Regulation	± 0.5%			
DC Output	Output Voltage Load Regulation	± 1%			
Characteristics	Ripple & Noise	Max 200mVp-p@ Rated AC input(The measuring will be terminated with a 47uF AL E-Cap and a 0.1uF Cer-Cap. An oscilloscope set at 20MHz bandwidth)			
	Efficiency	See Table (Meet Requirements Of Energy Star And EC Code Of Conduct)			
	Over Current Protection	The power supply shall automatic protection. The power supply shall autorecovery normal operation after the deformation is removed. No excessive heat, odor, or plastic deformation shall occur, no safety hazard			
Protection Characteristics	Output Short Circuit Protection	The power supply shall withstand a continuous output short without damage in 24 hours ; The short may be applied before power on, or after power on ; The power supply shall resume normal operation after the short is removed, no excessive heat, odor, or plastic deformation shall occur, no safety hazard			
	Operation Temperature	The power supply shall shut down when the junction temperature of PWM controller exceeds the thermal shutdown temperature , typically 140°C±10°C.			
Environmental	Operation Humidity	10~ 90% RH(No Condensing) @ full load			
	Storage Temperature	-40°C~ +85°C			
	Storage Humidity	5%~95%			
	Dielectric Strength	Primary to Secondary: 4000Vac 5mA, 3 sec.			
	Radiation	Meet EN55022,EN55014 , Class B. under 3dB margin			
Safety & EMC	Conduction	Meet EN55022,EN55014, Class B. under 3dB margin			
Requirement	Safety Standards	Meet all requirements of UL/CUL60950 - IEC/EN60950 - IEC/EN60335 - EC/EN61558-2-16 CE,VDE, And ENEC Mark VDE Approval No. 40034334 - UL Approval No.E352488			
Reliability	MTBF	Calculated by MIL-HDBK-217-F2 550K Hours Min. @230VAC input, 25deg.C			
Requirement	Burn-In Test	The unit shall be burned in for 2~ 5hours under 230Vac input and DC with full load at an ambient temperature of 30~45 degrees C			
Net Weight	About 30 grams per product unit				
Guarantee	This product meet to RoHS standa	This product meet to RoHS standard			

## ONE OUTPUT 2.4W to 5W

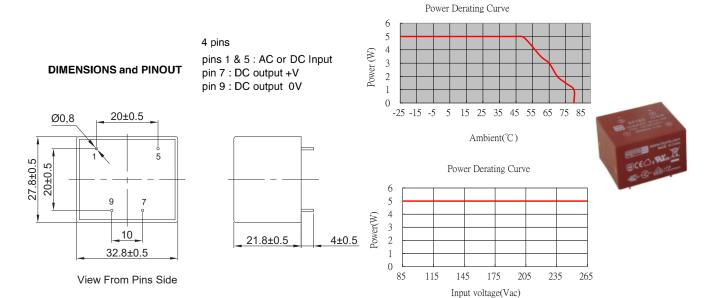



## MAIN FEATURES

- 2.4To 5W Small Compact Size PCB Mount
- Single Output
- Output Range : 5.5VDC 24VDC
- Input Range : 85VAC 265VAC/47 63Hz Or 120VDC - 370VDC
- Very Lo w Standby Power Consumption < 0.3W
- Better Energetic Efficiency : Meet Requirements Of Energy Star
- Encapsulated Design And Same Footprint As El30 Transformer : Upgrade Your Application Without Redesign Of PCB

- Safety : Meets All Requirements of: IEC/EN61558-2-16, IEC/EN60950, IEC/EN60335, UL/CUL60950,CE, VDE, ENEC Mark
- Materials : Uses UL 94-V0 Plastic And Resin
- EMC : Conducted And Radiated Emissions Conform To EN55014, EN55032, CLASS B
- Immunity Conform To EN61000-3-3,EN61000-4-2, EN61000-4-3, EN61000-4-4, EN61000-4-5, EN61000-4-6, EN61000-4-8, EN61000-4-11

Part Number	Output Power (W)	Output Voltage (Vdc)	Output Current (mA)	Output Load Regulation (%)	Ambient (°C)	Min. Part Efficiency(%)
47114	2.4	12	200			74
47132	2.5	5	500			68
47133	3.2	9	360		70	73
47134		12	270			75
47135		18	180			78
47136		24	130	± 5		80
47162		5	900			68
47163		9	560			73
47164	5	12	420		50	75
47165		18	280			78
47166		24	210			80





## °¶J'⊔s 🖳 1 € ☑RoHS



Мос	lel: 2.5 To 5 Watt	Specification			
	Rated AC input Voltage	100~240Vac Or 140VDC-340VDC			
	AC Input Voltage Range	85~265Vac Or 120VDC-370VDC			
AC Input	AC Input Frequency Range	47Hz~63Hz			
Characteristics	Rated AC Input Frequency	50/60Hz			
	Input Current	0.2A Max@85Vac~265Vac, at full load			
	Standby Power	0.2W Max(Meet Requirements Of Energy Star And EC Code Of Conduct)			
	Output Voltage Accuracy	± 2%			
	Output Voltage Line Regulation	± 0.5%			
DC Output	Output Voltage Load Regulation	± 1%			
Characteristics	Ripple & Noise	Max 200mVp-p@ Rated AC input(The measuring will be terminated with a 47uF AL E-Cap and a 0.1uF Cer-Cap. An oscilloscope set at 20MHz bandwidth)			
	Efficiency	See Table (Meet Requirements Of Energy Star And EC Code Of Conduct)			
<b>D</b>	Over Current Protection	The power supply shall automatic protection. The power supply shall autorecovery normal operation after the deformation is removed. No excessive heat, odor, or plastic deformation shall occur, no safety hazard			
Protection Characteristics	Output Short Circuit Protection	The power supply shall withstand a continuous output short without damage in 24 hours ; The short may be applied before power on, or after power on ; The power supply shall resume normal operation after the short is removed, no excessive heat, odor, or plastic deformation shall occur, no safety hazard			
	Operation Temperature	The power supply shall shut down when the junction temperature of PWM controller exceeds the thermal shutdown temperature , typically 140°C±10°C.			
Environmental	Operation Humidity	10~ 90% RH(No Condensing) @ full load			
	Storage Temperature	-40°C~ +85°C			
	Storage Humidity	5%~95%			
	Dielectric Strength	Primary to Secondary: 4000Vac 5mA, 3 sec.			
	Radiation	Meet EN55022,EN55014 , Class B. under 3dB margin			
Safety & EMC	Conduction	Meet EN55022,EN55014, Class B. under 3dB margin			
Requirement	Safety Standards	Meet all requirements of UL/CUL60950 - IEC/EN60950 - IEC/EN60335 - EC/EN61558-2-16 CE,VDE, And ENEC Mark VDE Approval No. 40034334 - UL Approval No.E352488			
Reliability	МТВЕ	Calculated by MIL-HDBK-217-F2 550K Hours Min. @230VAC input, 25deg.C			
Requirement	Burn-In Test	The unit shall be burned in for 2~ 5hours under 230Vac input and DC with full load at an ambient temperature of 30~45 degrees C			
Net Weight	About 30 grams per product unit				
Guarantee	This product meet to RoHS standa	ard			

## **TWO OUTPUTS - COMMON 3W to 5W**



### **MAIN FEATURES**

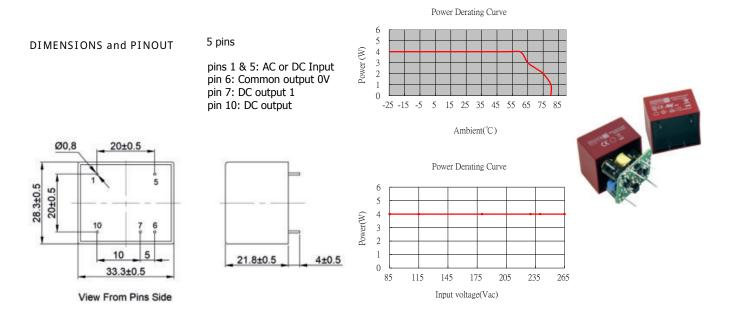
- 3W To 5W Small Compact Size PCB Mount
- Two Common Output
- Output Voltage Accuracy : See Table For 15 to 100% Rated Load Of Each Output (includes line and load variations)
- Input Range : 85VAC 265VAC/47 63Hz Or 120VDC - 370VDC
- Very Low Standby Power Consumption < 0.2W</li>
- Better Energetic Efficiency : Meet Requirements
  Of Energy Star

- Encapsulated Design And Same Footprint As El30 Transformer : Upgrade Your Application Without Redesign Of PCB
- Safety : Meets All Requirements of: IEC/EN61558-2-16, IEC/EN60950, IEC/EN60335, UL/CUL60950,CE, VDE, ENEC Mark
- Materials : Uses UL 94-V0 Plastic And Resin
- EMC : Conducted And Radiated Emissions Conform To EN55014, EN55032, CLASS B
- Immunity Conform To EN61000-3-3, EN61000-4-2, EN61000-4-3, EN61000-4-4, EN61000-4-5, EN61000-4-6, EN61000-4-8, EN61000-4-11

Part Number	Output Power (W)	Output Voltage (Vdc)	Output Current (mA)	Output Load Regulation (%)	Max.Operating Ambient (°C)	Min. Part Efficiency(%)
47243	4.7	(+)10.5	380	± 3		72
47240	4.7	(+) 7.0	100	± 15	50	12
47244	5	(+) 15	300	± 3	3	73
		(+) 7.0	70	± 15		10
47245	3.2	(+) 12	130	± 5	70	
77243	0.2	(+) 5.5	300	± 10	70	65
47246		(+) 5.0	400 (600max)	± 3		00
47240	4	(+) 12	170	± 15	60	
47247	-	(+) 15	130	± 8	00	73
47247		(+) 15	130	± 8		10

Notes : The dual DC Voltage Outputs share a Common OV reference.

Power deration must be considered at higher Operating Ambient Temperatures.



**47000 SERIES** 

°¶J'⊔s 🚵 ∰1º ( € ☑RoHS



Model: Two (	Common Outputs 3 TO 5W	Specification
	Rated AC input Voltage	100~240Vac Or 140VDC-340VDC
	AC Input Voltage Range	85~265Vac Or 120VDC-370VDC
AC Input Characteristics	AC Input Frequency Range	47Hz~63Hz
	Rated AC Input Frequency	50/60Hz
	Input Current	0.2A Max@85Vac~265Vac, at full load
	Standby Power	0.2W Max (Meet Requirements Of Energy Star And EC Code Of Conduct)
DC Output	Output Voltage Accuracy	See Table For 15 To 100% Rated Load Of Each Output (includes line and load variations)
Characteristics	Efficiency	See Table(Meet Requirements Of Energy Star And EC Code Of Conduct)
	Over Current Protection	The power supply shall automatic protection. The power supply shall autorecovery normal operation after the deformation is removed. No excessive heat, odor, or plastic deformation shall occur, no safety hazard
Protection Characteristics	Output Short Circuit Protection	The power supply shall withstand a continuous output short without damage in 24 hours; The short may be applied before power on, or after power on ; The power supply shall resume normal operation after the short is removed, no excessive heat, odor, or plastic deformation shall occur, no safety hazard
	Over Temperature Protection	The power supply shall shut down when the junction temperature of PWM controller exceeds the thermal shutdown temperature, typically 140°C±10°C.
	Operation Temperature	-25°C ~ +Ta (see table)
<b>F</b> 1 (1)	Operation Humidity	10~ 90% RH(No Condensing) @ full load
Environmental	Storage Temperature	-40°C~ +85°C
	Storage Humidity	5%~95%
	Dielectric Strength	Primary to Secondary: 4000Vac 5mA, 3 sec.
	Radiation	Meet EN55022,EN55014, Class B. under 3dB margin
	Conduction	Meet EN55022,EN55014,Class B. under 3dB margin
Safety & EMC Requirement	Safety Standards	Meets all requirements of UL/CUL60950 IEC/EN60950 IEC/EN61558-2-16 CE,VDE, And ENEC Mark VDE Approval No. 40034334 UL Approval No.E352488
Reliability	МТВЕ	Calculated by MIL-HDBK-217-F2 550K Hours Min. @230VAC input, 25deg.C
Requirement	Burn-In Test	The unit shall be burned in for 2~ 5hours under 230Vac input and DC with full load at an ambient temperature of 30~45 degrees C
Net Weight	About 30 grams per product unit	
Guarantee	This product meet to RoHS standa	ard

we reserve the right to change specifications in this document without notice  $% \mathcal{A}^{(n)}$ 

## **TWO OUTPUTS - ISOLATED 3.5W to 4W**



## MAIN FEATURES

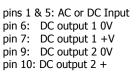
- Small Compact Size P C B Mount
  Two Isolated Output
- Output Voltage Accuracy :
- See Table For 15 to 100% Rated Load Of Each Output
  - (includes line and load variations
- Input Range : 85VAC 265VAC/47 63Hz Or 120VDC - 370VDC
- Very Low Standby Power Consumption < 0.2W</li>
- Better Energetic Efficiency : Meet Requirements
  Of Energy Star

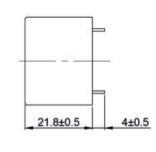
- Encapsulated Design And Same Footprint As EI30 Transformer : Upgrade Your Application Without Redesign Of PCB
- Safety : Meets All Requirements of: IEC/EN61558-2-16, IEC/EN60950, IEC/EN60335, UL/CUL60950,CE, VDE, ENEC Mark
- Materials : Uses UL 94-V0 Plastic And Resin
- EMC : Conducted And Radiated Emissions Conform To EN55014, EN55032, CLASS B
- Immunity Conform To EN61000-3-3, EN61000-4-2, EN61000-4-3, EN61000-4-4, EN61000-4-5, EN61000-4-6, EN61000-4-8, EN61000-4-11

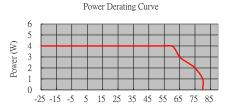
Part Number	Output Power (W)	Output Voltage (Vdc)	Output Current (mA)	Output Load Regulation (%)	Max.Operating Ambient (°C)	Min. Part Efficiency(%)
47252	3.5	5	350 (600 max)	± 3		60
47252	0.0	5	350	± 15		00
47254		12	165 (300max)	± 5		72
47254		12	165	± 15		72
47255		15	135 (200 max)	± 5	60	73
47255	4	15	135	± 15	00	73
47257	4	5	400 (600 max)	± 3		68
47257		12	170	± 15		00
47258		18	150 (200 max)	± 5		72
11200		8	150	± 15		12

### 6 pins

DIMENSIONS and PINOUT

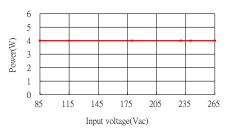


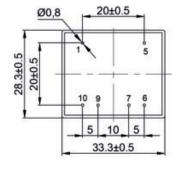




#### Ambient(°C)

#### Power Derating Curve





View From Pins Side

°¶J'us ألك الكلاء (€ ⊡Rohs





Model : Two	Common Outputs 3 TO 5W	Specification
	Rated AC input Voltage	100~240Vac Or 140VDC-340VDC
	AC Input Voltage Range	85~265Vac Or 120VDC-370VDC
AC Input Characteristics	AC Input Frequency Range	47Hz~63Hz
	Rated AC Input Frequency	50/60Hz
	Input Current	0.2A Max@85Vac~265Vac, at full load
	Standby Power	0.2W Max (Meet Requirements Of Energy Star And EC Code Of Conduct)
DC Output	Output Voltage Accuracy	See Table For 15 To 100% Rated Load Of Each Output (includes line and load variations)
Characteristics	Efficiency	See Table(Meet Requirements Of Energy Star And EC Code Of Conduct)
	Over Current Protection	The power supply shall automatic protection. The power supply shall autorecovery normal operation after the deformation is removed. No excessive heat, odor, or plastic deformation shall occur, no safety hazard
Protection Characteristics	Output Short Circuit Protection	The power supply shall withstand a continuous output short without damage in 24 hours; The short may be applied before power on, or after power on ; The power supply shall resume normal operation after the short is removed, no excessive heat, odor, or plastic deformation shall occur, no safety hazard
	Over Temperature Protection	The power supply shall shut down when the junction temperature of PWM controller exceeds the thermal shutdown temperature, typically 140°C±10°C.
	Operation Temperature	-25°C ~ +Ta (see table)
<b>F</b> :	Operation Humidity	10~ 90% RH(No Condensing) @ full load
Environmental	Storage Temperature	-40°C~ +85°C
	Storage Humidity	5%~95%
	Dielectric Strength	Primary to Secondary: 4000Vac 5mA, 3 sec.
	Radiation	Meet EN55022,EN55014, Class B. under 3dB margin
	Conduction	Meet EN55022,EN55014,Class B. under 3dB margin
Safety & EMC Requirement	Safety Standards	Meets all requirements of UL/CUL60950 IEC/EN60950 IEC/EN60335 IEC/EN61558-2-16 CE,VDE, And ENEC Mark VDE Approval No. 40034334 UL Approval No.E352488
Reliability	MTBF	Calculated by MIL-HDBK-217-F2 550K Hours Min. @230VAC input, 25deg.C
Requirement	Burn-In Test	The unit shall be burned in for 2~ 5hours under 230Vac input and DC with full load at an ambient temperature of 30~45 degrees C
Net Weight	About 30 grams per product unit	
Guarantee	This product meet to RoHS standa	ard

## **ONE OUTPUT 7.5W**



## MAIN FEATURES

- 7.5W Small Compact Size PC B Mount
- Single Output
- Output Range : 3.3VDC 24VDC
- Input Range : 85VAC 265VAC/47 63Hz Or 120VDC - 370VDC
- Very Lo w Standby Power Consumption < 0.15W</li>
- Better Energetic Efficiency : Meet Requirements Of Energy Star
- Encapsulated Design And Same Footprint As El38 Transformer : Upgrade Your Application Without Redesign Of PCB

- Safety : Meets All Requirements of: IEC/EN61558-2-16, IEC/EN60950, IEC/EN60335, UL/CUL60950,CE, VDE, ENEC Mark
- Materials : Uses UL 94-V0 Plastic And Resin
- EMC : Conducted And Radiated Emissions ConformTo EN55014, EN55032, CLASS B and FFC Part15
- Immunity Conform To EN61000-3-3, EN61000-4-2, EN61000-4-3, EN61000-4-4, EN61000-4-5, EN61000-4-6, EN61000-4-8, EN61000-4-11

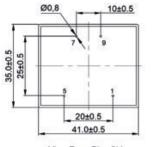
Part Number	Output Power (W)	Output Voltage (Vdc)	Output Current (mA)	Output Load Regulation (%)	Max.Operating Ambient (°C)	Min. Part Efficiency(%)
47206		3.3	2270	± 3	50	74
47200		5	1500			77
47201		9	830			80
47202	7.5	12	625	± 2	70	
47203		15	500	⊥ Ζ	70	82
47204		18	420			02
47205		24	310			

Power (W)

Power(W)

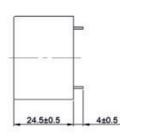


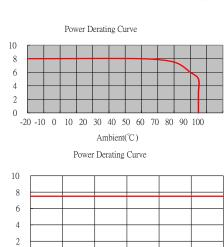
DIMENSIONS and PINOUT



View From Pins Side

4 pins pins 1 & 5 : AC or DC Input pin 7 : DC output +V pin 9 : DC output 0V





0 L

115

145

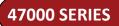
175

Input voltage(Vac)

205

235

265



## 



N	lodel: 7.5 Watt	Specification		
	Rated AC input Voltage	100~240Vac Or 140VDC-340VDC		
	AC Input Voltage Range	85~265Vac Or 120VDC-370VDC		
AC Input	AC Input Frequency Range	47Hz~63Hz		
Characteristics	Rated AC Input Frequency	50/60Hz		
	Input Current	0.3A Max@85Vac~265Vac, at full load		
	Standby Power	0.15W Max(Meet Requirements Of Energy Star And EC Code Of Conduct)		
	Output Voltage Accuracy	± 2% (5V,9V,12V,15V,18V,24V Types) - ± 3%(3.3V Type)		
	Output Voltage Line Regulation	± 0.5%		
DC Output	Output Voltage Load Regulation	± 1%(5V,9V,12V,15V,18V,24V Types) ± 3%(3.3V Type)		
Characteristics	Ripple & Noise	Max 180mVp-p@ Rated AC input, at nominal line (The measuring will be terminated with a 47uF AL E-Cap and a 0.1uF Cer-Cap. An oscilloscope set at 20MHz bandwidth)		
	Efficiency	Meet Requirements Of Energy Star And EC Code Of Conduct		
	Over Current Protection	The power supply shall automatic protection. The power supply shall autorecovery normal operation after the deformation is removed. No excessive heat, odor, or plastic deformation shall occur, no safety hazard		
Protection Characteristics	Output Short Circuit Protection	The power supply shall withstand a continuous output short without damage in 24 hours; The short may be applied before power on, or after power on; The power supply shall resume normal operation after the short is removed, no excessive heat, odor, or plastic deformation shall occur, no safety hazard		
	Operation Temperature	-20°C ~ +Ta (see table)		
<b>F</b>	Operation Humidity	10~ 90% RH(No Condensing) @ full load		
Environmental	Storage Temperature	-40°C~ +85°C		
	Storage Humidity	5%~95%		
	Dielectric Strength	Primary to Secondary: 4000Vac 5mA, 3 sec.		
	Radiation	Meet EN55022,EN55014,FCC, part 15, Class B. under 3dB margin		
	Conduction	Meet EN55022,EN55014, FCC, part 15,Class B. under 3dB margin		
Safety & EMC Requirement	Safety Standards	Meet all requirements of UL/CUL60950 IEC/EN60950 IEC/EN60335 IEC/EN61558-2-16 CE,VDE and ENEC Mark		
Reliability	МТВЕ	Calculated by MIL-HDBK-217-F2 550K Hours Min. @230VAC input, 25deg.C		
Requirement	Burn-In Test	The unit shall be burned in for 2~ 5hours under 230Vac input and DC with full load at an ambient temperature of 30~45 degrees C		
Net Weight	About 56 grams per product unit			
Guarantee	This product meet to RoHS standard			

## **ONE OUTPUT 10W**

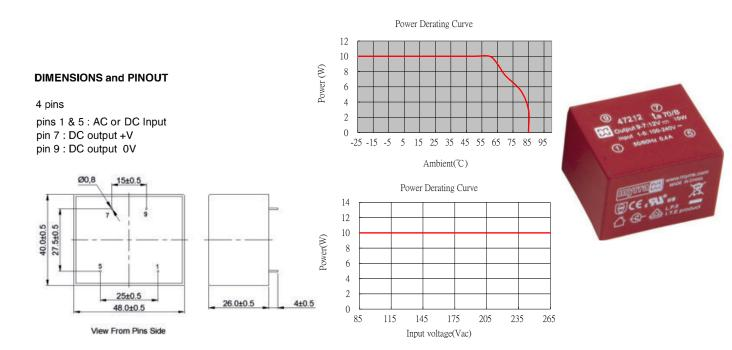



### **MAIN FEATURES**

- •10W Small Compact Size PC B Mount
- Single Output
- Output Range : 3.3VDC 24VDC
- Input Range : 85VAC 265VAC/47 63Hz 120VDC - 370VDC Or
- Very Lo w Standby Power Consumption < 0. 0W
- Better Energetic Efficiency : Meet Requirements Of Energy Star
- Encapsulated Design And Same Footprint As El48 Transformer : Upgrade Your Application Without Redesign Of PCB

- Safety : Meets All Requirements of: IEC/EN61558-2-16, IEC/EN60950, IEC/EN60335, UL/CUL60950, CE, VDE, ENEC Mark
- Materials : Uses UL 94-V0 Plastic And Resin
- EMC : Conducted And Radiated Emissions ConformTo EN55014, EN55032, CLASS B d r
- Immunity Conform To EN61000-3-3, EN61000-4-2, EN61000-4-3, EN61000-4-4, EN61000-4-5, EN61000-4-6, EN61000-4-8, EN61000-4-11

Part Number	Output Power (W)	Output Voltage (Vdc)	Output Current (mA)	Output Load Regulation (%)	Max.Operating Ambient (°C)	Min. Part Efficiency(%)
47210		5	2000	± 3		74
47211		9	1100		60	80
47212		12	830			
47213	10	15	670	± 2	00	82
47214		18	560			02
47215		24	420			
47216		3.3	3000	± 4	50	72







Mo	del: 10 Watt	Specification				
	Rated input Voltage	100~240Vac Or 140VDC-340VDC				
	Input Voltage Range	85~265Vac Or 120VDC-370VDC				
AC Input	AC Input Frequency Range	47Hz~63Hz				
Characteristics	Rated AC Input Frequency	50/60Hz				
	Input Current	0.4A Max@85Vac~265Vac, at full load				
	Standby Power	0.1W Max(Meet Requirements Of Energy Star And EC Code Of Conduct)				
	Output Voltage Accuracy	± 2% (9V,12V,15V,18V,24V Types), ± 3% (5V Type), ± 4%(3.3V Type)				
	Output Voltage Line Regulation	± 0.5%(9V,12V,15V,18V,24V Types), ± 1%(3.3V and 5V Types )				
	Output Voltage Load	± 1%(9V,12V,15V,18V,24V Types)				
DC Output Characteristics	Regulation	± 3% (5V Type), ± 4%(3.3V Type)				
	Ripple & Noise	Max 150mVp-p @Rated AC input (The measuring will be terminated with a 47uF AL E-Cap and a 0.1uF Cer-Cap. An oscilloscope set at 20MHz bandwidth)				
	Efficiency	Meets Requirements Of Energy Star And EC Code Of Conduct				
	Over Current Protection	The power supply shall automatic protection. The power supply shall auto-recovery norn operation after the deformation is removed. No excessive heat, odor, or plastic deformation sh occur, no safety hazard				
Protection Characteristics	Output Short Circuit Protection	The power supply shall withstand a continuous output short without damage in 24 hours; The sh may be applied before power on, or after power on; The power supply shall resume norn operation after the short is removed, no excessive heat, odor, or plastic deformation shall occur, safety hazard				
	Operation Temperature	-25°C ~ +Ta (see table)				
Faultanmontol	Operation Humidity	10~ 90% RH(No Condensing) @ full load				
Environmental	Storage Temperature	-40°C~ +85°C				
	Storage Humidity	5%~95%				
	Dielectric Strength	Primary to Secondary: 4000Vac 5mA, 3 sec .				
	Radiation	Meeting EN55032,EN55014,FCC part 15, Class B. under 3dB margin				
	Conduction	Meeting EN55032,EN55014, FCC part 15,Class B. under 3dB margin				
		Meet all requirements of				
		UL/CUL60950				
Safety & EMC Requirement		IEC/EN60950				
nequirement	Safety Standards	IEC/EN60335				
	Salety Stanuarus	IEC/EN61558-2-16				
		CE,VDE,And ENEC Mark				
		VDE Approval No. 40044416				
		UL Approval No.E345767				
		Calculated by MIL-HDBK-217-F2				
Poliobility	MTBF	5V ,9V,12V,15V,18V,24V Types: 200K Hours Min. @230VAC input, 60deg.C				
Reliability Requirement		3.3V type:200K Hours Min. @230VAC input, 50deg.C				
	Burn-In Test	The unit shall be burned in for $2^{\sim}$ 5hours under 230Vac input and DC with full load at an ambien temperature of 30~45 degrees C				
Net Weight	About 80.2 grams per product unit.					
Guarantee	This product meet to RoHS stan	This product meet to RoHS standard				

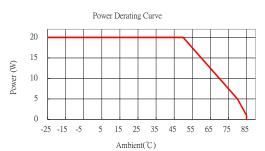
## **ONE OUTPUT 20W**

### **MAIN FEATURES**

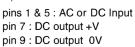
- 20W Small Compact Size PCB Mount
- Single Output
- Output Range : 3.3VDC 24VDC
- Input Range : 85VAC 265VAC/47 63Hz Or 120VDC - 370VDC
- Very Low Standby Power Consumption = 0.1W
- Better Energetic Efficiency : Meet Requirements Of Energy Star And EC Code Of Conduct
- Encapsulated Design PCB Total Power Solution

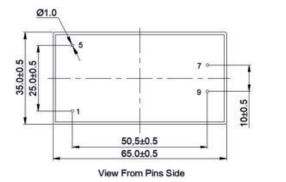
- Safety : Complies with IEC/EN61558-2-16, IEC/ EN60950, IEC/EN60335, UL/CUL60950, CE.
- Materials : Uses UL 94-V0 Plastic And Resin
- EMC : Conducted And Radiated Emissions Conform To EN55014 CLASS B, EN55032 CLASS B And FCC Part 15
- Immunity Conform To EN61000-3-3, EN61000-4-2, EN61000-4-3, EN61000-4-4, EN61000-4-5, EN61000-4-6, EN61000-4-8, EN61000-4-11

Part Number	Output Power (W)	Output voltage (Vdc)	Output current (mA)	Output Load Regulation (%)	Max.Operating Ambient (°C)	Min. Part Efficiency (%)
47220	15	3.3	4500	± 4	50	82
47221		5	4000	± +	50	02
47222		9	2200			
47223	20	12	1700			
47224	20	15	1400	± 3	60	85
47225		18	1100			
47226		24	840			

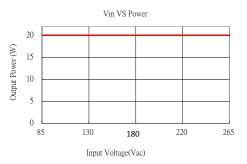








**DIMENSIONS and PINOUT** 





@ pending certification

5±0.5

24.5±0.5







Model: 20 Watt		Specification			
	Rated input Voltage	100~240Vac Or 140VDC-340VDC			
	Input Voltage Range	85~265Vac Or 120VDC-370VDC			
AC Input	AC Input Frequency	47Hz~63Hz			
Characteristics	Rated AC Input Frequency	50/60Hz			
	Input Current	0.6A Max@85Vac~265Vac, at full load			
	Standby Power	0.15W Max (Meets requirements Of Energy Star And EC Code Of Conduct)			
		± 3% (9V, 12V, 15V, 18V, 24V Types)			
	Output Voltage Accuracy	± 4% (3.3V Type, 5V Type)			
	Output Voltage Line	± 2% (9V, 12V, 15V, 18V, 24VTypes)			
	Regulation	± 3% (3.3V and 5V Types )			
DC Output	Output Voltage Load	± 3% (9V, 12V, 15V, 18V, 24V Types)			
Characteristics	Regulation	±4% (3.3V Type, 5V Type)			
		Max 180mVp-p @Rated AC input (The measuring will be terminated with a 47uF AL			
	Ripple & Noise	E-Cap and a 0.1uF Cer-Cap. An oscilloscope set at 20MHz bandwidth)			
	Efficiency	Meets requirements Of Energy Star And EC Code Of Conduct			
		The power supply shall automatically protect. The power supply shall auto-recover norma			
	Over Current Protection	operation after the deformation is removed. No excessive heat, odor, or plastic			
		deformation shall occur, no safety hazard			
Protection		The power supply shall withstand a continuous output short without damage in 24 hours;			
Characteristics	Output Short Circuit	The short may be applied before power on, or after power on; The power supply shall			
	Protection	resume normal operation after the short is removed, no excessive heat, odor, or plastic			
		deformation shall occur, no safety hazard			
	Operation Temperature	-25°C ~+50°C (see derating curve)			
	Operation Humidity	10~ 90% RH (No Condensing) @ full load			
Environmental	Storage Temperature	-40°C~ +85°C			
	Storage Humidity	5%~95%			
	Dielectric Strength	Primary to Secondary: 4000Vac 5mA, 3 sec .			
	Radiation	Meeting EN55032, EN55014, FCC part 15, Class B. under 3dB margin			
Safety & EMC	Conduction	Meeting EN55032, EN55014, FCC part 15, Class B. under 3dB margin			
Requirement		Meet all requirements of :			
	Safety Standards	UL/CUL62368 - IEC/EN60335 - IEC/EN61558-2-16 - IEC/EN62368 -			
	MTBF	Calculated by MIL-HDBK-217-F2 200K Hours Minimum @230VAC input, 50deg.C			
Reliability		The unit shall be burned in for 2~ 5hours under 230Vac input and DC with full load at an			
Requirement	Burn-In Test	ambient temperature of 30~45 degrees C			
		The units do not including PINs of input and output , and dimension is :			
Mechanical	Physical Size	(L)65*(W)35*(H)24.5± 0.5mm (see appearance drawing)			
	Net Weight	Approximately 92 grams per product unit.			
Guarantee	This product meets RoHS st	This product meets RoHS standard			

we reserve the right to change specifications in this document without notice  $% \mathcal{A}^{(n)}$ 

## **ONE OUTPUT 40W**

### **MAIN FEATURES**

- Small Compact Size PCB Mount
- Single Output
- Output Range : 5VDC 24VDC
- Input Range : 85VAC 265VAC/47 63Hz Or 120VDC - 370VDC
- Very Low Standby Power Consumption = 0.1W
- Better Energetic Efficiency : Meet Requirements Of Energy Star And EC Code Of Conduct
- Encapsulated Design PCB Total Power Solution

**DIMENSIONS and PINOUT** 

- Safety : Complies with IEC/EN61558-2-16, IEC/ EN60950, IEC/EN60335, UL/CUL60950, CE.
- Materials : Uses UL 94-V0 Plastic And Resin
- EMC : Conducted And Radiated Emissions Conform To EN55014 CLASS B, EN55032 CLASS B And FCC Part 15
- Immunity Conform To EN61000-3-3, EN61000-4-2, EN61000-4-3, EN61000-4-4, EN61000-4-5, EN61000-4-6, EN61000-4-8, EN61000-4-11

Part Number	Output Power (W)	Output Voltage (Vdc)	Output Current (mA)	Output Load Regulation (%)	Max.Operating Ambient (°C)	Min. Part Efficiency (%)
47231	30	5	6000	± 5		82
47232		9	4400			
47233		12	3300		50	
47234	40	15	2700	± 3	50	85
47235		18	2200			
47236		24	1700			



pin 9 : DC output 0V 4x@1,2 5  $63,5\pm0.5$  $81.0\pm0.5$ 

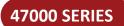
4 pins

pins 1 & 5 : AC or DC Input

pin 7 : DC output +V

@ pending certification

View From Pins Side







Model: 40 Watt		Specification				
	Rated input Voltage	100~240Vac Or 140VDC-340VDC				
	Input Voltage Range	85~265Vac Or 120VDC-370VDC				
AC Input	AC Input Frequency Range	47Hz~63Hz				
Characteristics	Rated AC Input Frequency	50/60Hz				
	Input Current	0.8A Max@85Vac~265Vac, at full load				
	Standby Power	0.15W Max (Meet Requirements Of Energy Star And EC Code Of Conduct)				
		± 3% (9V, 12V, 15V, 18V, 24V Types)				
	Output Voltage Accuracy	± 5% (5V Type)				
	Output Voltage Line	± 2% (9V, 12V, 15V,18V, 24V Types) ±				
	Regulation	3% ( 5V Types )				
DC Output	Output Voltage Load	± 3% (9V, 12V, 15V,18V, 24V Types) ±				
Characteristics	Regulation	5% (5V Type)				
	Diagle Q Maine	Max 200mVp-p @Rated AC input (The measuring will be terminated with a				
	Ripple & Noise	47uF AL E-Cap and a 0.1uF Cer-Cap. An oscilloscope set at 20MHz bandwidth)				
	Efficiency	See table (Meet Requirements Of Energy Star And EC Code Of Conduct)				
	Over Current Protection	The power supply shall automatic protection. The power supply shall auto-recover				
		normal operation after the deformation is removed. No excessive heat, odor, or plast				
Ductosticu		deformation shall occur, no safety hazard				
Protection		The power supply shall withstand a continuous output short without damage in 2				
Characteristics	Output Short Circuit	hours; The short may be applied before power on, or after power on; The power supp				
	Protection	shall resume normal operation after the short is removed, no excessive heat, odor, o				
		plastic deformation shall occur, no safety hazard				
	Operation Temperature	-25°C~+50'C (see derating curve)				
Environmental	Operation Humidity	10~ 90% RH (Non Condensing) @ full load				
Environmental	Storage Temperature	-40°C~ +85°C				
	Storage Humidity	5%~95%				
	Dielectric Strength	Primary to Secondary : 4000Vac 5mA, 3 sec.				
Safaty & ENAC	Radiation	Meeting EN55032, EN55014, FCC part 15, Class B. under 3dB margin				
Safety & EMC Requirement	Conduction	Meeting EN55032, EN55014, FCC part 15, Class B. under 3dB margin				
Requirement	Cofoty Standards	Meet all requirements of:UL/CUL62368 - IEC/EN60335 - IEC/EN61558-2-16 -				
	Safety Standards	IEC/EN62368				
	MTBF	Calculated by MIL-HDBK-217-F2 200K Hours minimum @230VAC input, 50deg.C				
Reliability	Ruro In Tect	The unit shall be burned in for 2~ 5hours under 230Vac input and DC with full load at				
Requirement	Burn-In Test	an ambient temperature of 30~45 degrees C				
	Net Weight	Approximately 150 grams per product unit.				
Guarantee	This product meet to RoHS standard					

## **ONE OUTPUT 60W**

### **MAIN FEATURES**

- Small Compact Size PCB Mount
- Single Output
- Output Range : 5VDC 24VDC
- Input Range : 85VAC 265VAC/47 63Hz Or 120VDC - 370VDC
- Very Low Standby Power Consumption = 0.1W
- Better Energetic Efficiency : Meet Requirements Of Energy Star And EC Code Of Conduct
- Encapsulated Design PCB Total Power Solution

- Safety : Complies with IEC/EN61558-2-16, IEC/ EN60950, IEC/EN60335, UL/CUL60950, CE.
- Materials : Uses UL 94-V0 Plastic And Resin
- EMC : Conducted And Radiated Emissions Conform To EN55014 CLASS B, EN55032 CLASS B And FCC Part 15
- Immunity Conform To EN61000-3-3, EN61000-4-2, EN61000-4-3, EN61000-4-4, EN61000-4-5, EN61000-4-6, EN61000-4-8, EN61000-4-11

Part Number	Output Power (W)	Output Voltage (Vdc)	Output Current (mA)	Output Load Regulation (%)	Max.Operating Ambient (°C)	Min. Part Efficiency (%)
47261	50	5	10000	± 5		82
47262		9	6600			
47263		12	5000		50	
47264	60	15	4000	± 3	50	85
47265		18	3300			
47266		24	2500			



4xØ1,5

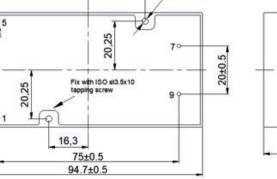
47.5±0.5 40.0±0.5

4 pins pins 1 & 5 : AC or DC Input pin 7 : DC output +V pin 9 : DC output 0V

2xØ2,6




5±0.5



23,5

@ pending certification

29.5±0.5







Мос	lel: 60 Watt	Specification			
	Rated input Voltage	100~240Vac Or 140VDC-340VDC			
	Input Voltage Range	85~265Vac Or 120VDC-370VDC			
AC Input	AC Input Frequency Range	47Hz~63Hz			
Characteristics	Rated AC Input Frequency	50/60Hz			
	Input Current	1.5A Max@85Vac~265Vac, at full load			
	Standby Power	0.15W Max (Meet Requirements Of Energy Star And EC Code Of Conduct)			
	Output Voltage Accuracy	± 3% (9V, 12V, 15V, 18V, 24V Types) ± 5% (5V Type)			
	Output Voltage Line	± 3% (9V, 12V, 15V, 18V, 24V Types)			
	Regulation	± 5% ( 5V Types )			
DC Output	Output Voltage Load	± 3%(9V,12V,15V,18V,24V Types)			
Characteristics	Regulation	± 5% (5V Type)			
		Max 200mVp-p @Rated AC input (The measuring will be terminated with a			
	Ripple & Noise	47uF AL E-Cap and a 0.1uF Cer-Cap. An oscilloscope set at 20MHz bandwidth)			
	Efficiency	See table (Meet Requirements Of Energy Star And EC Code Of Conduct)			
	Over Current Protection	The power supply shall automatic protection. The power supply shall auto-recover normal operation after the deformation is removed. No excessive heat, odor, or plast			
Drotoction		deformation shall occur, no safety hazard			
Protection Characteristics	Output Short Circuit Protection	The power supply shall withstand a continuous output short without damage in 2 hours ; The short may be applied before power on, or after power on; The power supplied shall resume normal operation after the short is removed, no excessive heat, odor, or plastic deformation shall occur, no safety hazard			
	Operation Temperature	-25°C ~ + 50′C (see derating curve)			
	Operation Humidity	10~ 90% RH (Non Condensing) @ full load			
Environmental	Storage Temperature	-40°C~ +85°C			
	Storage Humidity	5%~95%			
	Dielectric Strength	Primary to Secondary : 4000Vac 5mA, 3 sec.			
	Radiation	Meeting EN55032, EN55014, FCC part 15, Class B. under 3dB margin			
Safety & EMC	Conduction	Meeting EN55032, EN55014, FCC part 15, Class B. under 3dB margin			
Requirement	Safety Standards	Meet all requirements of : UL/CUL62368 - IEC/EN60335 - IEC/EN61558-2-16 - IEC/EN62368			
Poliability	MTBF	Calculated by MIL-HDBK-217-F2 200K Hours minimum @230VAC input, 50deg.C			
Reliability Requirement	Burn-In Test	The unit shall be burned in for 2~ 5hours under 230Vac input and DC with full load at an ambient temperature of 30~45 degrees C			
	Net Weight	(TBA)			
Guarantee	This product meet to RoHS standard				

## Application notes for 47000 & 48000 Series



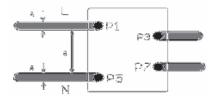
#### 1 – Storage Guide:

Storage temperature : -40  $^{\circ}$ C<sup>"</sup> to +85  $^{\circ}$ C, Storage humidity : 5% to 95%

### 2 – Shelf life Guide :

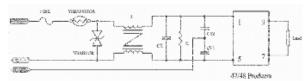
To ensure best power supply reliability and life, we would recommend clients to keep the shelf life less than 6 months. If the power supply is not used or is kept in stock more than 12 months, it is recommended that the Power Supply should be subject to a 2 hour burn-in process.

#### 3- Safety and recommend wiring : linewidth A≥2mm, B≥5mm.



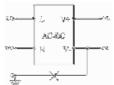
#### 4- Recommended circuit for applications requiring higher EMC performance :

The 47/48 series are already certified as compliant to EN55022 and EN55014 CLASS B for emc. For this compliance no additional external components are required. Should a more stringent emc performance be required the circuit below can be proposed

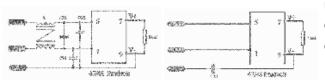


### 5 – Application of the connection to ground :

This application is not supported for 47 / 48 products



The following proposed circuit may assist :



L : is a common mode inductor, the recommended parameters: 10mH to 30mH CX1 : is an X2 capacitor, the recommended parameters : 0.1uF to 0.22uF/275Vac CY1 and CY2 are Y capacitors, the recommended parameters : 1000pF to 2200pF/400V

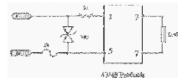
Fuse: recommended parameters : 5A to 10A/250Vac, Time-lag type

**THERMISTOR**: recommended parameters : 2A, 5Ω, 1.8W to 5A D10,2.5Ω,2.4W. Varistor: recommended parameters : 2A, 5Ω,1.8W to 5A D10,2.5Ω,2.4W. Varistor: recommended parameters : 140471,300Vac, maximum energy 118 Joule. L is a common mode inductor : recommended parameters : 10mH to 30mH CX is a X2 capacitor : recommended parameters : 0.1UF to 0.22uF/275Vac

CY1 and CY2 are Y capacitors : recommended parameters : 1000pF to 2200pF/400V R is a resistor : recommended parameters:  $1.0M\Omega$  to 3.0 M $\Omega$ .

#### 6 – High surge circuit :

The 47 / 48 Series is tested and certified for a surge level in accordance with IEC61000-4-5 as standard without requiring any additional external components. To extend the surge level to 6KV the external circuit below can be proposed.



VR1 is a varistor, the recommended parameters : 14D471, 300Vac, maximum energy 118 Joule.

R1 is a wire-wound resistor, the recommended parameters : 10R/1W to 10R/3W, resistance wire Φ0.1 to

0.23mm. F1 is a fuse, the recommended parameters : 6.3A to 10A/250Vac, Time-lag type.

The information contained in this document is subject to change without notice.

## **Modified and Custom Solutions**

## myrra 🔀

### **TECHNICAL SERVICES :**

- Alternative DC Output Voltages
- Single, Dual or Triple Output Voltages
- Addition of Signal Pins for AC OK, Remote on/off, sense etc.
- Alternative Power Rating
- Revised 'Hold-up' timing to suit System needs
- Customer specific product 'Branding/Labelling'
- Specific Power Supply Manufacturing Functional Test Profile
- Integrating the Power Supply on the System PCB
- Alternative Power Supply Housing
- Revised DC Output Filtering

### **CUSTOMER SERVICES :**

- Existing Designs for Modified Standards
- Flexible Manufacturing Batch Sizes
- European Stock-holding locations
- European Engineering and Logistics Support
- Country Specific Distribution Partners
- Manufacturing dynamics for Volume Fluctuations
- Myrra Quality Controlled Design and Manufacturing
- Fast Sample Service

## Contact us for your Power Needs ..... powersupply@myrra.com



## A Reliable Brand for your Application



www.myrra.com

\*

MYRRA SAS 2 Bd de la Haye Parc Gustave Eiffel 77600 Bussy St Georges France MYRRA Deutschland GmbH Lebacherstrasse 4 66113 Saarbrücken Germany

powersupply@myrra.com