





#### **Features & Benefits**

- For spot and downlight designs from 1,100 to 3,300 lumen
- Thermal resistance Rth 2.1°C/W
- Modular design with mounting holes foreseen for a wide range of LED modules and COB's:
- Zhaga Book 3 Spot Light Modules Edison Edilex SLM, Osram PrevaLED Core AC / AC PRO / Z3 / Z4, Philips Fortimo SLM, Seoul Semiconductor Acrich3, Sharp INTERMO, Tridonic Talexx Stark SLE G3 / G4, Vossloh Schwabe Luga Shop, ... Bridgelux BXRA ESR, Vero & Décor Vero 13 / 18, V-series
- Citizen Citiled CLL022-CLU024-CLU026, CLL032-CLU034-CLU036, CLU700, CLU710, CLU720
- Cree XLamp CXA13, CXB13, CXA15, CXB15, CXA18, CXB18
- Edison EdiPower II / EdiPower III HM09, HM13, HM16, HM24, HM30
- Lustrous LUSTRON 6 series LL613F / LL620F
- LG Innotek LEMWM18 10W, 13W, 17W, 24W
- Osram Soleriq P6, P9, S13, S19, E30
- Lumileds Luxeon COB's 1203, 1204, 1205, 1208, Luxeon K arrays K12,
- Prolight Opto PACE, PACF, PABA, PACB, PACC
- Seoul Semiconductor ZC6, ZC12, ZC18, ZC25, ZC40
- Sharp Mega Zenigata, Tiger Zenigata, Mini Zenigata Tridonic Talexx Stark SLE GEN3 LES-17, Talexx SLE GEN4 10/15/19/23mm, GEN5 06/11/15/19/23mm
- Diameter 67mm Height 68mm Other heights on request
- Better performance under tilted position
- Forged from highly conductive aluminum

## **Order Information**









































Example: LPF6768-ZHP-B

LPF6768-ZHP- 1



1 Anodising Color

**B** - Black

C - Clear

Z - Custom (specify)

The LPF6768-ZHP pin fin LED cooler is designed in this way that you can mount LED modules from various manufacturers on the same LED cooler

This LED cooler is thermally validated for all our eco partners mentioned on the left side



1/23







#### **Product Details**



<sup>\*1 3</sup>D files are avaliable in ParaSolid, STP and IGS on request

To calculate the dissipated power please use the following formula:  $Pd = Pe \times (1-\eta L)$ 

Pd - Dissipated power

Pe - Electrical power

ηL = Light effciency of the LED module

#### Notes:

- MechaTronix reserves the right to change products or specifications without prior notice.
- Mentioned models are an extraction of full product range.
- For specific mechanical adaptations please contact MechaTronix.



 $<sup>^{*2}</sup>$  The thermal resistance Rth is determined with a calibrated heat source of 30mm x 30mm central placed on the heat sink, Tamb 40 $^{\circ}$ and an open environment. Reference data @ heat sink to ambient temperature rise Ths-amb 50°C The thermal resistance of a LED cooler is not a fix value and will vary with the applied dissipated power Pd

<sup>\*3</sup> Dissipated power Pd. Reference data @ heat sink to ambient temperature rise Ths-amb 50°C The maximal dissipated power needs to be verified in function of required case temperature Tc or junction temperature Tj and related to the estimated ambient temperature where the light fixture will be placed Please be aware the dissipated power Pd is not the same as the electrical power Pe of a LED module







# **Mounting Options**

The LPF6768-ZHP Pin Fin LED coolers are standard foreseen from a variety of mounting holes which allow direct mounting of LED engines, COB's and secondary optics on the LED heat sink.

In this way mechanical afterwork and related costs can be avoided, and lighting designers can standardize their designs on a limited number of LED coolers.

Below you find an overview of LED modules and COB's which standard fit on the LPF6768-ZHP Pin Fin LED cooler.

MechaTronix performs thermal validation tests on each of the LED modules mounted on the LED cooler and publishes this data in the LED brand thermal validation reports.

For more details about the required mounting holes and thermal results for your specific LED brand and model, please refer to the brand LED cooler datasheets under "Brand Products" and the brand LED cooler overview under the "Download" menu.

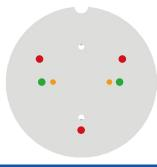
#### Zhaga



The Zhaga Consortium is developing specifications that enable the interchangeability of LED light sources made by multiple different manufactures. The Zhaga specifications, known as Books, describe the interfaces between LED luminaires and LED light engines. Zhaga's members include hundreds of companies from throughout the global lighting industry. The cooperation is governed by a consortium agreement that defines rules regarding confidentiality, intellectual property and decision making.

#### Mounting indicator marks overview

MechaTronix recommends the use of a high thermal conductive interface between the LED module and the LED cooler. Either thermal grease, a thermal pad or a phase change thermal pad thickness 0.1-0.15mm is recommended. Thermal pads or phase change thermal pads can be preapplied from MechaTronix.



#### **Zhaga Book 3 Spot Light Modules**

Zhaga Interface Specification Book 3 defines the interfaces of LED light engines (LLEs) comprising a circular, non-socketable LED module with a separate LED driver (electronic control gear).

The circular LED modules in Book 3 have a typical diameter of 50 mm and a maximum height of 7.2 mm. Zhaga Book 3 LED modules are mounted by 2 M3 screws evenly located on diameter of 35mm on the LED cooler.

There are four LLE categories in Book 3, which are defined by the maximum diameter of the circular light-emitting surface (LES): 9 mm, 13.5 mm, 19 mm, 23 mm.

 $Book \ 3 \ LLEs \ are \ suitable \ for \ spot-lighting \ and \ other \ applications \ that \ benefit \ from \ a \ small, \ circular \ source.$ 



3/23



#### Zhaga book 3 compliant LED Spot Light modules \*1

- Edison Edilex SLM
- Osram PrevaLED CORE
- Philips Fortimo SLM
- Seoul Semiconductor ACrich3
- Sharp INTERMO
- Tridonic Talexx Stark SLE
- Vexica Lumaera
- Vossloh Schwabe Luga Shop
- \*1 This is a non-binding overview of available Zhaga book 3 LED modules at press

# Zhaga Book 3 mounting through the use of LED holders and connectors

With the use of Zhaga Book 3 mechanical compatible LED holders, a wide variety of LED COB's can be mounted in the same way on these LED coolers.

Zhaga Book 3 compatiable LED holders can be found from BJB, TE Connectivity (Tyco), Molex and Ideal Industries.









# **Mounting Options**



## **Zhaga Book 3 Spot Light Modules**

#### LED COB's for which Zhaga book 3 LED holders are available

- Bridgelux V15, V18, ES rectangular
- Citizen CitiLED CLL032, CLU034, CLU036, CLL042, CLU044, CLU046, CLU710 - CLU720 - CLU730
- Cree XLamp CXA / CXB 18xx, 25xx, 30xx
- Edison Opto HM16, HM24, HM30, HM40
- Lextar Nimbus 2000, 3000, 5000
- LG Innotek LEMWM18 (10W, 13W, 17W, 24W), LEMWM28 (40W)
- Lustrous Lustron LL613F, LL620F, LL630F, LL630D, LL660D
- Nichia J216, J360, L110, L121, L204
- Osram Soleriq P13, S13, S19, E30
- Lumileds Luxeon 1203, 1204, 1205, 1208, 1211 and 1216
   Luxeon K12 and K16
- Prolight Opto PABA, PACC, PACD, PACF, PACG
- Samsung LC026, LC040
- Seoul Semiconductor ZC12, ZC18, ZC25, ZC40, ZC60
- Sharp Mega Zenigata and Tiger Zenigata
- Tridonic TALEXX Stark SLE Gen3 Mini LES 17
   TALEXXmodule SLE Gen4 / Gen5 15mm

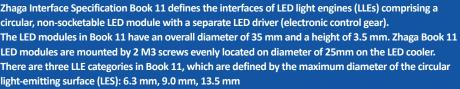
#### Mounting

• Direct mounting with 2 M3 screws
Green indicator marks

#### **Reflector ring Mounting**

- This optional ring can be mounted on top of the Edison Opto EdiLex spot light module and provides in this way an easy plug-and-play attachment of various reflectors.
- Mounting with 3 self tapping screws M3 x 10mm
   Red indicator marks

#### **Zhaga Book 11 Spot Light Modules**



Book 11 LLEs are suitable for spot-lighting and other applications that benefit from a small, circular source.





#### LED COB's for which Zhaga book 11 LED holders are available Mounting

- Bridgelux V10 / V13
- Citizen CitiLED CLL022, CLU024, CLU026, CLU700
- Cree XLamp CXA / CXB 13xx, 15xx
- Edison Opto HM05, HM09, HM13
- Lextar Nimbus 1500
- Osram Soleriq P6, P9, P13, S13
- Prolight Opto PACB, PACE
- Seoul Semiconductor ZC6Sharp Mini Zenigata
- Tridonic TALEXX Stark SLE Gen3 Mini LES 10
   TALEXXmodule SLE Gen4 10mm, Gen5 06mm 11mm

- Direct mounting with 2 M3 screws
- Orange indicator marks









# **Mounting Options**

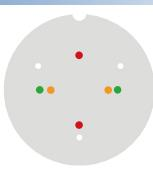
#### **Bridgelux LED Arrays**



Bridgelux is a leading provider of high power, cost effective and energy efficient light emitting diode (LED) solutions. Leveraging patented light source technology, Bridgelux LED Arrays replace traditional technologies (such as incandescent, halogen, fluorescent and high intensity discharge lighting) with integrated solid state light sources enabling high performance and energy-efficient products for the general lighting market.

#### Mounting indicator marks overview

MechaTronix recommends the use of a high thermal conductive interface between the LED module and the LED cooler. Either thermal grease, a thermal pad or a phase change thermal pad thickness 0.1-0.15mm is recommended. Thermal pads or phase change thermal pads can be preapplied from MechaTronix.



#### Bridgelux Vero 13 & Décor Vero 13 / Vero 18 & Décor Vero 18 LED Array

#### **Model names**

#### **Model names**

- Vero 13 BXRC-27x2000
- Vero 13 BXRC-30x2000
- Vero 13 BXRC-35E2000
- Vero 13 BXRC-40x2000
- Vero 13 BXRC-50x2000
- BXRC-xxA2001-C-23
- BXRC-xxH2000-C-xx
- Vero 18 BXRC-27x4000 Vero 18 BXRC-30x4000
- Vero 18 BXRC-35E4000
- Vero 18 BXRC-40E4000
- Vero 18 BXRC-50C4000
- BXRC-xxA4001-F-23
- BXRC-xxH4000-F-xx
- BXRC-xxE4000-F-04
- BXRC-56G4000-F-04

#### Mounting

• Direct mounting with 2 screws M3 x 6mm **Red indicator marks** 





# Bridgelux V series V 10 / V 13 LED Array

#### **Model names**

- V10 BXRE-xxx1000-B-xx
- V13 BXRE-xxx2000-C-xx

• With Zhaga Book 11 LED holder BJB spotlight connector 47.319.6214 Mounting with 2 screws M3 x 6mm Orange indicator marks







5/23







# **Mounting Options**



#### Bridgelux V series V 15 / V 18 LED Array

#### **Model names**

- V15 BXRE-xxx3001-D-xx
- V18 BXRE-xxx4000-F-xx

#### **Mounting**

• With Zhaga Book 3 LED holder BJB spotlight connector 47.319.2224 Mounting with 2 screws M3 x 6mm **Green indicator marks** 



#### Bridgelux ES Rectangle LED Array

#### **Model names**

- BXRA-xxx0800
- BXRA-xxx1200
- BXRA-xxx2000
- BXRA-40E0950
- BXRA-40E1350 • BXRA-40E2200
- BXRA-xxC1100
- BXRA-xxC1600
- BXRA-xxC2600

#### Mounting

 With Zhaga Book 3 LED holder BJB spotlight connector 47.319.2040 Mounting with 2 screws M3 x 6mm **Green indicator marks** 

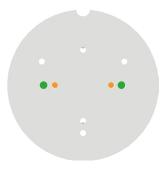
#### Citizen LED COB



Citizen Electronics Co., Ltd. Is a precision electronics manufacturer with headquarters in Fujiyoshida City, Yamanash Japan. Prefecture and a subsidiary of Citizen Holdings Co., Ltd. Citizen Electronics is a leader in LED light sources for electronic devices and high power white LED lamps. The second generation CITILED CLL LED COB modules and the new upcoming generation CLU distinguish themselves through the combination of high lumen per watt performance combined with a perfect light quality control.

#### Mounting indicator marks overview

MechaTronix recommends the use of a high thermal conductive interface between the LED module and the LED cooler. Either thermal grease, a thermal pad or a phase change thermal pad thickness 0.1-0.15mm is recommended. Thermal pads or phase change thermal pads can be preapplied from MechaTronix.





6/23



#### Citizen Citiled CLL022 - CLU024 - CLU026

#### **Model names**

- CLL022-xxxx
- CLU024-xxxx
- CLU026-xxxxxx

#### **Mounting**

• With Zhaga Book 11 LED holder BJB Spotlight connector 47.319.6060 Ideal Industries Chip-Lok™ holder 50-2002CT Mounting with 2 screws M3 x 6mm **Orange indicator marks** 









# **Mounting Options**



#### Citizen Citiled CLL032 - CLU034 - CLU036

#### **Model names**

- CLL032-xxxx
- CLU034-xxxx
- CLU036-xxxxxx

#### **Mounting**

• With Zhaga Book 3 LED holder
BJB Spotlight connector 47.319.2021
Ideal Industries Chip-Lok™ holder 50-2103CT
TE Connectivity Lumawise type Z50 2213254-1
TE Connectivity Lumawise type Z50 2213254-2
Mounting with 2 screws M3 x 6mm
Green indicator marks





#### **Citizen Citiled High Intensity Type CLU700**

#### Model names

• CLU700-1002B8

#### Mounting

• With Zhaga Book 11 LED holder
BJB Spotlight connector 47.319.6060
Ideal Industries Chip-Lok™ holder 50-2002CT
Mounting with 2 screws M3 x 6mm
Orange indicator marks





#### Citizen Citiled High Intensity Type CLU710 - CLU720

#### **Model names**

- CLU710-1204B8
- CLU720-1206B8

#### Mounting

• With Zhaga Book 3 LED holder
BJB Spotlight connector 47.319.2021
Ideal Industries Chip-Lok™ holder 50-2103CT
TE Connectivity Lumawise type Z50 2213254-1
TE Connectivity Lumawise type Z50 2213254-2
Mounting with 2 screws M3 x 6mm

**Green indicator marks** 









# **Mounting Options**

#### **Cree XLamp LED Array**

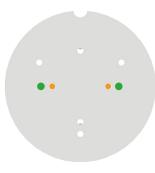


Cree XLamp® LEDs deliver the industry's best lighting-class performance and are application-optimized to enable the lowest system cost.

Cree's new CXA LED Arrays deliver high lumen output and efficacy in a family of single, easy-to-use components. Optimized to simplify designs and lower system cost, Cree's CXA LED arrays are available in system level performance from 300 to over 16,000 lumens and can enable applications ranging from GU10s and commercial downlights to outdoor area lighting and high-bay lighting.

#### Mounting indicator marks overview

MechaTronix recommends the use of a high thermal conductive interface between the LED module and the LED cooler. Either thermal grease, a thermal pad or a phase change thermal pad thickness 0.1-0.15mm is recommended. Thermal pads or phase change thermal pads can be preapplied from MechaTronix.







#### Cree XLamp CXA13 / CXB13 LED Array

#### **Model names**

- CXA1304-xxxx
- CXB1304-xxxx
- CXA1310-xxxx

#### **Mounting**

• With Zhaga Book 11 LED holder BJB Spotlight connector 47.319.6120 Ideal Industries Chip-Lok™ holder 50-2000CR Mounting with 2 screws M3 x 6mm **Orange indicator marks** 





#### Cree XLamp CXA15 / CXB15 LED Array

## **Model names**

- CXA1507-xxxx
- CXB1507-xxxx
- CXA1512-xxxx
- CXB1512-xxxx
- CXA1520-xxxx

#### Mounting

• With Zhaga Book 11 LED holder BJB Spotlight connector 47.319.6101 Ideal Industries Chip-Lok™ holder 50-2001CR Mounting with 2 screws M3 x 6mm Orange indicator marks





#### Cree XLamp CXA18/ CXB18 LED Array

#### **Model names**

- CXA1816-xxxx
- CXB1816-xxxx
- CXA1820-xxxx
- CXB1820-xxxx

#### **Mounting**

• With Zhaga Book 3 LED holder BJB Spotlight connector 47.319.2131 Ideal Industries Chip-Lok™ holder 50-2101CR TE Connectivity Lumawise type Z50 2213401-1 TE Connectivity Lumawise type Z50 2213401-2 Mounting with 2 screws M3 x 6mm **Green indicator marks** 









# **Mounting Options**

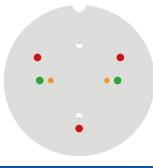
#### Edison Opto LED Modules and COB's



Edison Opto with headquarters in Chung-Ho Dist, New Taipei City, Taiwan is a professional LED manufacture with specializes in designing and producing Highpower LEDs, solid state lighting applications, LED sensors and SPDIFs. In response to rapid growth of capacity demand, Edison Opto has established factories in Dongguan and Yangzhou China and subsidiaries in USA and Germany. Edison Opto COB LED modules outstand in light quality and are available in the broadest lumen and CRI range available on the market.

#### Mounting indicator marks overview

MechaTronix recommends the use of a high thermal conductive interface between the LED module and the LED cooler. Either thermal grease, a thermal pad or a phase change thermal pad thickness 0.1-0.15mm is recommended. Thermal pads or phase change thermal pads can be preapplied from MechaTronix.







# Edison Opto EdiPower II & EdiPower III HM series

#### Model names 9W - 13W

- 2PHM09xxxx
- 2PHM13xxxx

#### Mounting

 With Zhaga Book 11 LED holder Ideal Industries Chip-Lok™ holder 50-2002CT BJB Spotlight connector 47.319.6060 Mounting with 2 screws M3 x 6mm Orange indicator marks





#### Model Names 16W - 30W

- 2PHM16xxxx
- 2PHM24xxxx
- 2PHM30xxxx

#### Mounting

• With Zhaga Book 3 LED holder
BJB Spotlight connector 47.319.2021
Ideal Industries Chip-Lok™ holder 50-2103CT
TE Connectivity Lumawise type Z50 2213254-1
TE Connectivity Lumawise type Z50 2213254-2
Mounting with 2 screws M3 x 6mm
Green indicator marks

#### Edison Opto EdiLex Spot Light Module (SLM)



9/23



#### **Model names**

- 5PHR09xxxx
- 5PHR11xxxx
- 5PHR22xxxx

#### Mounting

• Direct mounting with 2 screws M3 x 8mm Green indicator marks

#### **Reflector ring Mounting**

- This optional ring can be mounted on top of the Edison Opto EdiLex spot light module and provides in this way an easy plug-and-play attachment of various reflectors.
- Mounting with 3 screws M3 x 8mm Red indicator marks









# **Mounting Options**

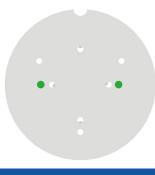
#### **LG Innotek LED COB**



LG Innotek is a global specialized material and component manufacturer who is making a better world through cutting edge core component technology that is leading the market and and opening a smarter future through the development of new eco-friendly materials. With the world's highest production capacity as a single-factory and a solid LED business base built over more than a decade, LG Innotek's Paju LED factory produces 2 billion chips a month. Their LEMWM COB LED modules deliver a perfect lumen per watt ratio in an uncompromised lighting quality.

#### Mounting indicator marks overview

MechaTronix recommends the use of a high thermal conductive interface between the LED module and the LED cooler. Either thermal grease, a thermal pad or a phase change thermal pad thickness 0.1-0.15mm is recommended. Thermal pads or phase change thermal pads can be preapplied from MechaTronix.







#### LG LEMWM18 10W / 13W / 17W / 24W COB

#### **Model names**

- LEMWM18580xxxx
- LEMWM18680xxxx
- LEMWM18780xxxx
- LEMWM18880xxxx

#### **Mounting**

With Zhaga Book 3 LED holder
 BJB Spotlight connector 47.319.2080
 Ideal Industries Chip-Lok™ holder 50-2100LG
 Mounting with 2 screws M3 x 6mm
 Green indicator marks

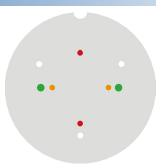
#### **Lumileds LED Array & COB**



Lumileds LUXEON COB is a new breakthrough in efficacy for arrays. Due to its industry leading small Light Emitting Surfaces (LES), the COB array is very easy work with and will enable easier and less expensive designs. All LUXEON COBs are available in a single 3-step as well as a single 5-step MacAdam Ellipse, ensuring uniform optical performance in the application. Ideal applications include down lights and directional lamps.

#### Mounting indicator marks overview

MechaTronix recommends the use of a high thermal conductive interface between the LED module and the LED cooler. Either thermal grease, a thermal pad or a phase change thermal pad thickness 0.1-0.15mm is recommended. Thermal pads or phase change thermal pads can be preapplied from MechaTronix.





10/23



#### **Luxeon COB 1203**

#### **Model names**

• Luxeon COB LHC1-xxxx-1203

#### **Mounting**

- Direct mounting with 2 screws M3 x 6mm
   Orange indicator marks
- With Zhaga Book 3 LED holder Ideal Industries Chip-Lok™ holder 50-2100NC TE Connectivity Lumawise type Z50 2213382-1 TE Connectivity Lumawise type Z50 2213382-2 Mounting with 2 screws M3 x 6mm Green indicator marks









# **Mounting Options**





#### Luxeon COB 1204 - 1205 - 1208

#### **Model names**

- Luxeon COB LHC1-xxxx-1204
- Luxeon COB LHC1-xxxx-1205
- Luxeon COB LHC1-xxxx-1208

#### **Mounting**

- Direct mounting with 2 screws M3 x 6mm **Red indicator marks**
- With Zhaga Book 3 LED holder BJB spotlight connector 47.319.2011 Ideal Industries Chip-Lok™ holder 50-2100SH TE Connectivity Lumawise type Z50 2213130-1 TE Connectivity Lumawise type Z50 2213130-2 Mounting with 2 screws M3 x 6mm Green indicator marks



#### Luxeon K arrays K12 - K16

#### **Model names**

- Luxeon K12 LXKx-Pxxx-xx12(A)
- Luxeon K16 LXKx-Pxxx-xx16(A)

#### **Mounting**

• With Zhaga Book 3 LED holder BJB spotlight connector 47.319.2070 Mounting with 2 screws M3 x 6mm **Green indicator marks** 

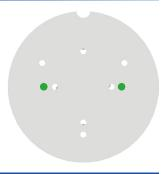
#### **Lustrous LED COB**

# **LUSTROUS**

LUSTROUS unique Chip-on-Board (COB) packaging technology of High Power LED leads the core competence of LUSTROUS. COB packaging technology shows excellent thermal management and high efficiency performance. One of the benefits of COB is bright, uniform light output. The excellent low thermal resistance is achieved through state of the art COB technology on highly conductive substrates. This enables low junction temperatures at chip level for much higher efficiencies.

#### Mounting indicator marks overview

MechaTronix recommends the use of a high thermal conductive interface between the LED module and the LED cooler. Either thermal grease, a thermal pad or a phase change thermal pad thickness 0.1-0.15mm is recommended. Thermal pads or phase change thermal pads can be preapplied from MechaTronix





11/23



#### Lustrous Lustron LL613F - LL620F LED COB

#### **Model names**

- Lustron LL613F1206-xxx
- Lustron LL620F1208-xxx

#### **Mounting**

• With Zhaga Book 3 LED holder BJB spotlight connector 47.319.2021 Ideal Industries Chip-Lok™ holder 50-2103CT Mounting with 2 self tapping screws M3 x 6mm **Green indicator marks** 









# **Mounting Options**

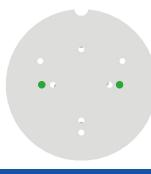
#### **Osram PrevaLED LED Modules**



With the PrevaLED Core and PrevaLED Core AC, Osram leads the path of versatile LED light modules interchangeable according Zhaga book 3 specifications. With an initial color binning below 3 steps Mc Adam, a wide range of lumen packages from 1.100lm all the way up to 5.000lm and a broad availability of color temperatures, the Osram PrevaLED Core found it's strive in high-end shop and down light applications with an uncompromised lighting quality.

#### Mounting indicator marks overview

MechaTronix recommends the use of a high thermal conductive interface between the LED module and the LED cooler. Either thermal grease, a thermal pad or a phase change thermal pad thickness 0.1-0.15mm is recommended. Thermal pads or phase change thermal pads can be pre-ap



# Provided



#### Osram PrevaLED Core Z3

#### **Model names**

- PL-CORE-1100-xxx-Z3
- PL-CORE-2000-xxx-Z3
- PL-CORE-3000-xxx-Z3

#### **Mounting**

• Direct mounting with 2 screws M3 x 8mm Green indicator marks



# PrevaLED



#### **Model names**

- PL-CORE-Z4-2000-xxx
- PL-CORE-Z4-3000-xxx

#### Mounting

• Direct mounting with 2 screws M3 x 8mm Green indicator marks



12/23



#### **Osram PrevaLED Core AC**

#### **Model names**

- PL-CORE-AC-800-xx
- PL-CORE-AC-2000-xx

#### Mounting

• Direct mounting with 2 screws M3 x 8mm Green indicator marks









# **Mounting Options**



#### **Osram PrevaLED Core AC PRO**

#### **Model names**

- PL-CORE-AC-PRO-2000-xxx
- PL-CORE-AC-PRO-3000-xxx

#### **Mounting**

• Direct mounting with 2 screws M3 x 8mm **Green indicator marks** 

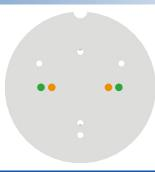
#### **Osram Opto Semiconductors LED COB**

# **OSRAM**

Osram SOLERIQ \* LEDs are designed to meet the requirements of professional indoor general lighting applications. Large flux output, small light emitting surfaces, variation, CRI greater than 80 and easy to use Chip-on-Board technology support easy and creative lighting design. These properties make SOLERIQ ® LED COB modules a high efficient, high-quality and price-performance-optimized solution for all demanding and at the same time cost-conscious lighting manufactures and designers.

#### Mounting indicator marks overview

MechaTronix recommends the use of a high thermal conductive interface between the LED module and the LED cooler. Either thermal grease, a thermal pad or a phase change thermal pad thickness 0.1-0.15mm is recommended. Thermal pads or phase change thermal pads can be preapplied from MechaTronix.







#### Osram Soleriq P6 LED COB

#### **Model names**

- GW MAEGB1.EM
- GW MAEGB1.CM

#### Mounting

• With Zhaga Book 11 LED holder BJB Spotlight connector 47.319.6190 Mounting with 2 screws M3 x 6mm **Orange indicator marks** 

#### Osram Soleriq P9 LED COB



- GW MAFJB1.EM
- GW MAFJB1.CM

#### **Mounting**

• With Zhaga Book 11 LED holder BJB Spotlight connector 47.319.6200 Mounting with 2 screws M3 x 6mm **Orange indicator marks** 



13/23











# **Mounting Options**



#### **Osram Solerig S13 LED COB**

#### **Model names**

• GW-KAGHB1.xxxx

#### **Mounting**

- With Zhaga Book 3 LED holder Ideal Industries Chip-Lok™ holder 50-2101CR
   TE Connectivity Lumawise type Z50 2213401-1
   TE Connectivity Lumawise type Z50 2213401-2
   Mounting with 2 screws M3 x 6mm
   Green indicator marks
- With Zhaga Book 11 LED holder
   BJB Spotlight connector 47.319.6111
   Mounting with 2 screws M3 x 6mm
   Orange indicator marks





#### **Osram Soleriq S19 LED COB**

#### **Model names**

• GW-KAHLB1-xxxx

#### Mounting

With Zhaga Book 3 LED holder
 BJB spotlight connector 47.319.2170
 TE Connectivity Lumawise type Z50 2213407-1
 TE Connectivity Lumawise type Z50 2213407-2
 Mounting with 2 screws M3 x 6mm
 Green indicator marks





#### Osram Soleriq E30 LED COB

#### **Model names**

- GW KAJRB2.EM-STTQ-xxxx
- GW KAJRB2.EM-TPTR-xxxx

#### Mounting

- Direct mounting with 2 screws M3 x 6mm Green indicator marks
- With Zhaga Book 3 LED holder BJB Spotlight connector 47.319.2090 Mounting with 2 screws M3 x 6mm Green indicator marks









# **Mounting Options**

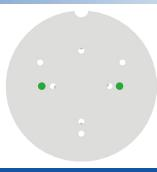
#### **Philips LED Modules**

# PHILIPS

The third Philips Fortimo LED SLM generation is the ideal solution for spot lighting fixtures and highly efficient compact down light luminaires. It is specifically designed for the retail market showcasing retail merchandise in bright and vivid light. This generation is equipped with new Chip-On-Board (COB) LED technology. This technology enables the creation of the most efficient point source Philips LED system available.

#### Mounting indicator marks overview

MechaTronix recommends the use of a high thermal conductive interface between the LED module and the LED cooler. Either thermal grease, a thermal pad or a phase change thermal pad thickness 0.1-0.15mm is recommended. Thermal pads or phase change thermal pads can be preapplied from MechaTronix.





#### Philips Fortimo SLM Gen3 / Gen4 LED Modules

#### **Model names**

- Fortimo LED SLM 2000 G3
- Fortimo LED SLM 3000 G3
- Fortimo <u>LED SLM 1100 G4</u>
- Fortimo LED SLM 2000 G4
- Fortimo LED SLM 3000 G4

#### Mounting

Direct mounting with 2 screws M3 x 6mm
 Green indicator marks

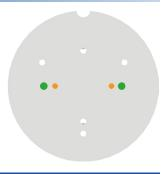
#### **Prolight Opto LED COB**



Founded in October 2004, Prolight Opto Technology Corporation is a professional manufacturer of LED packaging, dedicated to the research, development, and manufacturing of mid-to-high-power, high reliability LED packages. Prolight Opto continually invests over 6% of sales revenue in R&D and patents. With own package patents from the US and Taiwan they insure a wide range of LED emitters in the smallest foot prints and COB LED modules with perfect thermal management and high density lumen output.

#### Mounting indicator marks overview

MechaTronix recommends the use of a high thermal conductive interface between the LED module and the LED cooler. Either thermal grease, a thermal pad or a phase change thermal pad thickness 0.1-0.15mm is recommended. Thermal pads or phase change thermal pads can be preapplied from MechaTronix.





15/23



#### **Prolight Opto BI series PABA COB**

#### **Model names**

- PABA-10xxx-xxxx
- PABA-15xxx-xxxx
- PABA-22xxx-xxxxPABA-26xxx-xxxx
- PABA-35xxx-xxxx

#### Mounting

With Zhaga Book 3 LED holder
 BJB spotlight connector 47.319.2040
 Mounting with 2 screws M3 x 6mm
 Green indicator marks









# **Mounting Options**





#### **Prolight Opto CE series PACE COB**

#### **Model names**

- PACE-7xxx-xxxx
- PACE-14xxx-xxxx
- PACE-21xxx-xxxx
- PACE-28xxx-xxxx

#### **Mounting**

With Zhaga Book 11 LED holder
 BJB Spotlight connector 47.319.6060
 Mounting with 2 screws M3 x 6mm
 Orange indicator marks





#### **Prolight Opto CII series PACF COB**

#### **Model names**

• PACF-57xxx-xxxx

#### **Mounting**

With Zhaga Book 3 LED holder
 BJB Spotlight connector 47.319.2021
 TE Connectivity Lumawise type Z50 2213254-1
 TE Connectivity Lumawise type Z50 2213254-2
 Mounting with 2 screws M3 x 6mm







#### **Prolight Opto CI series PACB COB**

#### **Model names**

- PACB-5xxx-xxxx
- PACB-7xxx-xxxx
- PACB-9xxx-xxxx

#### Mounting

With Zhaga Book 11 LED holder
 BJB Spotlight connector 47.319.6060
 Mounting with 2 screws M3 x 6mm
 Orange indicator marks





#### **Prolight Opto CII series PACC COB**

#### **Model names**

• PACC-18xxx-xxxx

#### Mounting

With Zhaga Book 3 LED holder
 BJB Spotlight connector 47.319.2021
 TE Connectivity Lumawise type Z50 2213254-1
 TE Connectivity Lumawise type Z50 2213254-2
 Mounting with 2 screws M3 x 6mm

**Green indicator marks** 









# **Mounting Options**

#### **Seoul Semiconductor LED COB**

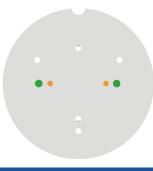


#### SEOUL SEMICONDUCTOR

The new Seoul Semiconductor ZC series Chip-On-Board (COB) LED Arrays offer high lumen density and efficacies of up to 140lm/W in a single, easy-to-use LED component family. Available in all major color temperatures from 2700K up to 6000K, these high flux packages deliver system level performance of 700 lumens to over 6,000 lumens. The new ZC series family is available in a single 3-step MacAdam Ellipse binning, ensuring excellent color consistency with minimum CRI options of 70, and 80 combining high quality of light with high efficacy.

#### Mounting indicator marks overview

MechaTronix recommends the use of a high thermal conductive interface between the LED module and the LED cooler. Either thermal grease, a thermal pad or a phase change thermal pad thickness 0.1-0.15mm is recommended. Thermal pads or phase change thermal pads can be preapplied from MechaTronix.







#### Seoul Semiconductor ZC 6 LED COB

#### **Model names**

- SDW01F1C
- SDW81F1C
- SDW91F1C

#### **Mounting**

• With Zhaga Book 11 LED holder
BJB Spotlight connector 47.319.6060
Ideal Industries Chip-Lok™ holder 50-2002CT
Mounting with 2 screws M3 x 6mm
Orange indicator marks





#### Seoul Semiconductor ZC 12 / ZC 18 LED COB

#### **Model names**

- SDW02F1C
- SDW82F1C
- SDW92F1C
- SDW03F1C
- SDW83F1C
- SDW93F1C

#### Mounting

• With Zhaga Book 3 LED holder

BJB Spotlight connector 47.319.2021

Ideal Industries Chip-Lok™ holder 50-2103CT

TE Connectivity Lumawise type Z50 2213254-1

TE Connectivity Lumawise type Z50 2213254-2

Mounting with 2 screws M3 x 6mm





## Seoul Semiconductor ZC 25 / ZC 40 LED COB

#### **Model names**

- SDW04F1C
- SDW84F1C
- SDW94F1C
- SDW05F1C
- SDW85F1C
- SDW95F1C

#### Mounting

**Green indicator marks** 

With Zhaga Book 3 LED holder
 BJB Spotlight connector 47.319.2030
 Ideal Industries Chip-Lok™ holder 50-2204CT
 Mounting with 2 screws M3 x 6mm
 Green indicator marks



17/23







# **Mounting Options**



#### Seoul Semiconductor Acrich3 LED COB

#### **Model names**

#### Acrich3 COB 30W

#### **Mounting**

• Direct mounting with 2 screws M3 x 6mm **Green indicator marks** 

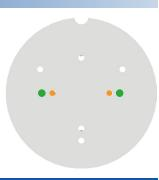
# **Sharp LED Modules & COB**

# **SHARP**

Sharp Zenigata Chip on Board (COB) technology leverages 40 years of LED expertise to help your products outshine the competition with some of the highest brightness-per-watt in the industry. Sharp's new Mega Zenigata 50W - 80W modules take traditional, high-power lighting applications head on with power-saving LED alternatives. Sharp Devices Europe has launched an important new portfolio of LED modules dubbed INTERMO. The Standard INTERMO is a Zhaga Book 3 form-factor module, which ensures compatibility with a large eco-system of third-party products.

#### Mounting indicator marks overview

MechaTronix recommends the use of a high thermal conductive interface between the LED module and the LED cooler. Either thermal grease, a thermal pad or a phase change thermal pad thickness 0.1-0.15mm is recommended. Thermal pads or phase change thermal pads can be preapplied from MechaTronix.









#### **Sharp INTERMO Standard / Slim LED Modules**

#### **Model names**

- GW7MMCxxGZC 3000 lm
- GW7MGDxxGZC 3000 lm
- GW7MMDxxGZC 4000 lm
- GW7MGExxGZC 4000 lm

#### **Mounting**

• Direct mounting with 2 screws M3 x 6mm **Green indicator marks** 









# **Mounting Options**





#### Sharp Mega Zenigata 15-25W/25-40W/35-50W LED COB

#### **Model names**

- GW5DxAxxM04
- GW6DxAxxNFC
- GW5DxCxxM04
- GW6DxCxxNFC
- GW6DxDxxNFC

#### **Mounting**

With Zhaga Book 3 LED holder
 BJB spotlight connector 47.319.2011
 Ideal Industries Chip-Lok™ holder 50-2100SH
 Mounting with 2 screws M3 x 6mm
 Green indicator marks





#### Sharp Tiger Zenigata 25W LED COB

#### **Model names**

• GW6TGCBG40C

#### <u>Mounting</u>

With Zhaga Book 3 LED holder
 BJB spotlight connector 47.319.2051
 Mounting with 2 screws M3 x 6mm
 Green indicator marks





#### Sharp Mini Zenigata 4-10W/10-15W/15-24W LED COB

## Model names

- GW5BQCxxK03
- GW5BQFxxK03
- GW5BMFxxK04
- GW5BTJxxK03
- GW5BMCxxKG4
- GW6BxGxxHED
- GW5BMJxxK04
- GW6BxExxHED
- GW6BxWxxHED GW5BMRxxK05
- GW6BxRxxHED
- GW6BxSxxHED

#### **Mounting**

• With Zhaga Book 11 LED holder

BJB spotlight connector 47.319.6180

Ideal Industries Chip-Lok™ holder 50-2000P

Mounting with 2 screws M3 x 6mm

Orange indicator marks









# **Mounting Options**

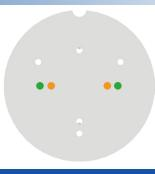
#### Tridonic LED Modules and COB

# TRIDONIC venlightening your ideas

With the TALEXX LED products Tridonic gives you the confidence that your chosen lighting solution will give you precisely the results you want. Thanks to Tridonic's many years of experience in product development they have been able to raise the quality of light from their LEDs to new levels. The production series have an exceptionally constant light color so they guarantee a uniform and crystal clear color appearance. In addition to high efficiency and balanced distribution of light Tridonic offers you impressive robustness in the latest generation of their products and the resultant long life will save you maintenance and repair costs.

#### Mounting indicator marks overview

MechaTronix recommends the use of a high thermal conductive interface between the LED module and the LED cooler. Either thermal grease, a thermal pad or a phase change thermal pad thickness 0.1-0.15mm is recommended. Thermal pads or phase change thermal pads can be preapplied from MechaTronix.







#### TALEXX Stark SLE GEN3 19 - 23 Select / Classic / Food / Art

#### **Model names**

- STARK-SLE-G3-19-xxx
- STARK-SLE-G3-23-xxx

#### **Mounting**

• Direct mounting with 2 screws M3 x 6mm Green indicator marks





#### TALEXX Stark SLE GEN3 Mini LES-17 Select / Classic / Art

#### **Model names**

• STARK-SLE-PURE-G3-17-xxx

#### **Mounting**

 With Zhaga Book 11 LED holder BJB Spotlight connector 47.319.2021 Mounting with 2 screws M3 x 6mm Green indicator marks





#### TALEXXmodule SLE GEN4 10mm Excite / Advanced / Essence

#### **Model names**

- SLE G4 10mm 1200lm xxx x EXC/ADV
- SLE G4 10mm 800lm xxx R SNC
- SLE G4 10mm 1200lm xxx R SNC

#### **Mounting**

 With Zhaga Book 11 LED holder Tridonic SLE G4 housing 28001038 BJB Spotlight connector 47.319.6060 Ideal Industries Chip-Lok™ holder 50-2002CT Mounting with 2 screws M3 x 6mm Orange indicator marks









# **Mounting Options**



#### TALEXXmodule SLE GEN4 15mm Excite / Advanced

#### **Model names**

• SLE G4 15mm 2000lm xxx x **EXC/ADV** 

#### Mounting

- With Zhaga Book 3 LED holder BJB Spotlight connector 47.319.2021 Ideal Industries Chip-Lok™ holder 50-2103CT TE Connectivity Lumawise type Z50 2213254-1 TE Connectivity Lumawise type Z50 2213254-2 Mounting with 2 screws M3 x 6mm **Green indicator marks** • With Zhaga Book 11 LED holder
- Tridonic SLE G4 housing 28001039 Mounting with 2 screws M3 x 6mm Orange indicator marks





#### TALEXXmodule SLE GEN4 15mm D50 - 19mm - 23mm Excite / Advanced

#### **Model names**

- SLE G4 15mm 2000lm xxx H **EXC/ADV D50**
- SLE G4 19mm 3000lm xxx x **EXC/ADV**
- SLE G4 23mm 5000lm xxx x EXC/ADV

#### Mounting

• Direct mounting with 2 screws M3 x 6mm Green indicator marks





#### TALEXXmodule SLE GEN5 06mm - 11mm Excite / Advanced

#### Model names

- SLE G5 06mm 1200lm xxx x **EXC/ADV**
- SLE G5 11mm 3000lm xxx x **EXC/ADV**

#### **Mounting**

• With Zhaga Book 11 LED holder BJB Spotlight connector 47.319.6060 Ideal Industries Chip-Lok™ holder 50-2002CT Mounting with 2 screws M3 x 6mm **Orange indicator marks** 







#### **Model names**

- SLE G5 15mm 2000lm xxx x EXC/ADV
- SLE G5 15mm 3000lm xxx x EXC/ADV
- SLE G5 15mm 4000lm xxx x **EXC/ADV**

#### **Mounting**

- With Zhaga Book 3 LED holder BJB Spotlight connector 47.319.2021 Ideal Industries Chip-Lok™ holder 50-2103CT TE Connectivity Lumawise type Z50 2213254-1 TE Connectivity Lumawise type Z50 2213254-2 Mounting with 2 screws M3 x 6mm **Green indicator marks**
- With Zhaga Book 11 LED holder **Tridonic SLE housing 28001039** Mounting with 2 screws M3 x 6mm **Orange indicator marks**



Page 21/23







# **Mounting Options**



#### TALEXXmodule SLE GEN5 19mm - 23mm Excite / Advanced

#### **Model names**

- SLE G5 19mm 5000lm xxx x EXC/ADV
- SLE G5 23mm 6000lm xxx x EXC/ADV

#### **Mounting**

Direct mounting with 2 screws M3 x 6mm
 Green indicator marks


#### **Vossloh Schwabe LED Modules**



Vossloh-Schwabe is an independent brand within the Panasonic Group responsible for the global development of the business area "Components for light technology". Panasonic employs 367,000 members of staff with an annual turnover of 76.75 billion Euros (8692.7 billion yen) and is represented throughout the world by more than 634 companies or representations in Asia, America and Europe.The Vossloh Schwabe Luga Shop LED modules are ideal solution for high-end luminaire designs where quality stands at the first place.

#### Mounting indicator marks overview

MechaTronix recommends the use of a high thermal conductive interface between the LED module and the LED cooler. Either thermal grease, a thermal pad or a phase change thermal pad thickness 0.1-0.15mm is recommended. Thermal pads or phase change thermal pads can be preapplied from MechaTronix.







#### Luga Shop 2014 LED modules

#### **Model names**

- WU-M-484 / WU-M-461
- WU-M-485 / WU-M-462
- WU-M-486 / WU-M-464

#### Mounting

• Direct mounting with 2 screws M3 x 8mm Green indicator marks





#### **Luga Shop 2014 Kit LED COB**

#### **Model names**

- DMS088
- DMS128
- DMS158

#### Mounting

• With Luga Shop Kit holder Mounting with 2 screws M3 x 6mm Green indicator marks





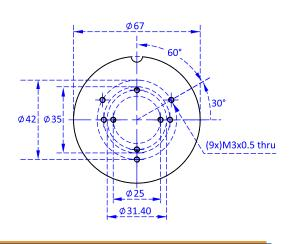


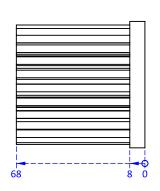


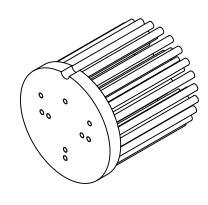


# **Drawings & Dimensions**

Example: LPF6768-ZHP





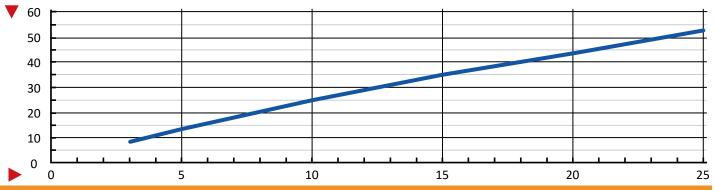


#### **Thermal Data**

Pd = Pe x (1-ηL)			LED Light efficiency, ηL (%)			Heat sink to ambient thermal resistance R <sub>hs-amb</sub> (°C/W)	Heat sink to ambient temperature rise $T_{hs-amb}$ (°C)
			17%	20%	25%	LPF6768-ZHP	LPF6768-ZHP
Dissipated Power Pd(W)	3	Electrical Power Pe(W)	3.61	3.75	4.0	3.0	9
	5		6.02	6.25	6.67	2.8	14
	10		12.04	12.5	13.33	2.5	25
	15		18.07	18.75	20.0	2.3	35
	20		24.10	25.0	26.67	2.2	44
	25		30.12	31.25	33.33	2.1	53



■ LPF6768-ZHP



Dissipated Power Pd(W)

MechaTronix